Common Data Set 2023-2024

	A. General	Information
A0	Respondent Information (Not for Publication)	
	Name:	Kerry Nelson
	Title:	Coordinator for IR and Assessment
	Office:	Institutional Research
	Mailing Address:	815 N Broadway
	City/State/Zip/Country:	Saratoga Springs, NY 12866
	Phone:	518-580-8309
	E-mail Address:	knelson3@skidmore.edu
	Are your responses to the CDS posted for reference on your institution's Web site?	Yes No ng Web page:
	http://www.skidmore.edu/ir/facts/common/	
A0A		CDS for which you cannot use the requested analytic quested, whose methodology is unclear, or about which information will not be published but will help the

Address Information A1

••		
	Name of College/University:	Skidmore College
	Mailing Address:	815 North Broadway
	City/State/Zip/Country:	Saratoga Springs, NY 12866
	Street Address (if different):	
	City/State/Zip/Country:	
	Main Phone Number:	518-580-5000
	WWW Home Page Address:	https://www.skidmore.edu
	Admissions Phone Number:	518-580-5570
	Admissions Toll-Free Phone Number:	1-800-867-6007
	Admissions Office Mailing Address:	815 North Broadway
	City/State/Zip/Country:	Saratoga Springs, NY 12866
	Admissions Fax Number:	518-580-5584
	Admissions E-mail Address:	admissions@skidmore.edu
	If there is a separate URL for your school's online	application, please specify:

https://www.skidmore.edu/admissions

If you have a mailing address other than the above to which applications should be sent, please provide:

A2 Source of institutional control (Check only one):

	Public
Х	Private
	Proprie

Private (nonprofit) Proprietary

A3 Classify your undergraduate institution:

Х	Coeducational college
	Men's college
	Women's college

en's college omen's college

Academic year calendar: A4

Х	Semester
	Quarter
	Trimester
	4-1-4
	Continuous
	Differs by program (describe):

Other (describe):

CDS-A

Common Data Set 2023-2024

A5 Degrees offered by your institution:

x	Certificate Diploma Associate Transfer Associate Terminal Associate Bachelor's Postbachelor's certificate Master's Post-master's certificate Doctoral degree research/scholarship
	Doctoral degree research/scholarship
	Doctoral degree – professional practice Doctoral degree other

A6 Diversity, Equity, and Inclusion

If you have a diversity, equity, and inclusion office or department, please provide the URL of the corresponding Web page:

https://www.skidmore.edu/diversity/

Common Data Set 2023-2024

B. ENROLLMENT AND PERSISTENCE

B1 Institutional Enrollment - Men and Women

Provide numbers of students for each of the following categories as of the institution's

official fall reporting date or as of October 15, 2023.

• Note: Report students formerly designated as "first professional" in the graduate cells.

For information on reporting study abroad students please see:

https://nces.ed.gov/ipeds/pdf/Reporting_Study_Abroad%20Students_5.31.17.pdf

		FULL-T	IME	PART-1		TIME			
	Men	Women	Another Gender	Men	Women	Another Gender	1		
Undergraduates							Row Total*		
Degree-seeking, first-time first-									
year	298	436		1			735		
Other first-year, degree-seeking	1	1					2		
All other degree-seeking	828	1,171		13	11		2,023	FT	PT
Total degree-seeking	1,127	1,608		14	11		2,760	2,735	25
All other undergraduates									
enrolled in credit courses		4		4	8		16	FT	PT
Total undergraduates	1,127	1,612		18	19		2,776	2,739	37
Graduate									
Degree-seeking, first-time									
All other degree-seeking									
All other graduates enrolled in									
credit courses									
Total graduate	0	0		0	0				
Total all students	1,127	1,612		18	19]		

*The total degree-seeking first-time first-year number in B1 is as of the official fall census date and may not match total degree-seeking first-time first-year number shown on C1 which is the total number enrolled on the first day of fall classes.

Total all undergraduates	2,776 2,739 FT; 37 PT)
Total all graduate	0
GRAND TOTAL ALL STUDENTS	2,776 2,739 FT; 37 PT)

B2 Enrollment by Racial/Ethnic Category.

Provide numbers of undergraduate students for each of the following categories as of the institution's official fall reporting date or as of <u>October 15, 2023</u>.

- Include international students only in the category "Nonresident."
- · Complete the "Total Undergraduates" column only if you cannot provide data for the
- first two columns.
- · Report as your institution reports to IPEDS: persons who are Hispanic should be

reported only on the Hispanic line, not under any race, and persons who are non-Hispanic multi-racial should be reported only under "Two or more races."

	Degree-Seeking First-Time First Year*		Degree-Seeking Undergraduates (include first-time first- year)		Total Undergraduates (both degree- and non-degree-seeking)	
	Ν	%	N	%	N	%
Nonresident	59	8.0%	239	8.7%	240	8.6%
Hispanic/Latino	72	9.8%	270	9.8%	270	9.7%
Black or African American, non-Hispanic	30	4.1%	118	4.3%	119	4.3%
White, non-Hispanic	472	64.2%	1,770	64.1%	1,776	64.0%
American Indian or Alaska Native, non-Hispanic	0	0.0%	3	0.1%	3	0.1%
Asian, non-Hispanic	50	6.8%	158	5.7%	158	5.7%
Native Hawaiian or other Pacific Islander, non-						
Hispanic	1	0.1%	3	0.1%	3	0.1%
Two or more races, non-Hispanic	45	6.1%	154	5.6%	154	5.5%
Race and/or ethnicity unknown	6	0.8%	45	1.6%	53	1.9%
TOTAL	735	100.0%	2,760	100.0%	2,776	100.0%

*Degree-Seeking First-Time First-Year includes both full-time and part-time students.

Common Data Set 2023-2024

Persistence

B3 Number of degrees awarded by your institution from July 1, 2022, to June 30, 2023.

Certificate/diploma		UG:	
Associate degrees		BS	176
Bachelor's degrees	617	BSA	29
Postbachelor's certificates		BA	412
Master's degrees		Total	617
Post-Master's certificates		Grad Terms	
Doctoral degrees –			
research/scholarship		August 2022	41
Doctoral degrees – professional			
practice		January 2023	32
Doctoral degrees – other		May 2023	544
TOTAL	617	Total	617

B4-B21: Graduation Rates

The items in this section correspond to data elements collected by the IPEDS Web-based Data Collection System's Graduation Rate Survey (GRS).

• For complete instructions and definitions of data elements, see the IPEDS GRS Forms and Instructions for the 2023-2024 Survey. <u>https://nces.ed.gov/ipeds/use-the-data/survey-components/9/graduation-rates</u>

In the following section for bachelor's or equivalent programs, please disaggregate the Fall 2016 and Fall 2017 cohorts (formerly CDS B4-B11) into four groups:

- Students who received a Federal Pell Grant*
- · Recipients of a subsidized Stafford Loan who did not receive a Pell Grant
- Students who did not receive either a Pell Grant or a subsidized Stafford Loan
- Total (all students, regardless of Pell Grant or subsidized loan status)

*Students who received both a Federal Pell Grant and a subsidized Stafford Loan should be reported in the "Recipients of a Federal Pell Grant" column.

For each graduation rate grid below, the numbers in the first three columns for Questions A-G should sum to the cohort total in the fourth column (formerly CDS B4-B11).

For Bachelor's or Equivalent Programs

Please provide data for the **Fall 2017** cohort if available. If Fall 2017 cohort data are not available, provide data for the **Fall 2016** cohort.

Fall 2017 Cohort

		Recipients of a Federal Pell Grant	Recipients of a Subsidize d Stafford Loan who did not receive a Pell Grant	Students who did not receive either a Pell Grant or a subsidized Stafford Loan	Total (sum of 3 columns to the left)
Α	Initial 2017 cohort of first-time, full-time, bachelor's (or equivalent) degree- seeking undergraduate students	110	89	462	661
В	Of the initial 2017 cohort, how many did not persist and did not graduate for the following reasons: • Deceased • Permanently Disabled • Armed Forces • Foreign Aid Service of the Federal Government • Official church missions • Report Total Allowable Exclusions	1	0	0	1
С	Final 2017 cohort, after adjusting for allowable exclusions	109	89	462	660
D	Of the initial 2017 cohort, how many completed the program in four years or less (by Aug. 31, 2020)	80	66	349	495
E	Of the initial 2017 cohort, how many completed the program in more than four years but in five years or less (after Aug. 31, 2020 and by Aug. 31, 2021)	4	2	32	38
F	Of the initial 2017 cohort, how many completed the program in more than five years but in six years or less (after Aug. 31, 2021 and by Aug. 31, 2022)	2	1	3	6
G	Total graduating within six years (sum of lines D, E, and F)	86	69	384	539
н	Six-year graduation rate for 2017 cohort (G divided by C)	78.9%	77.5%	83.1%	81.7%

B22. Retention Rates

Report for the cohort of all full-time, first-time bachelor's (or equivalent) degree-seeking undergraduate students who entered in Fall 2022 (or the preceding summer term).

The initial cohort may be adjusted for students who departed for the following reasons:

- * Death
- * Permanent Disability
- * Service in the armed forces
- * Foreign aid service of the federal government
- * Official church missions
- * No other adjustments to the initial cohort should be made.
- **B22** For the cohort of all full-time bachelor's (or equivalent) degree-seeking undergraduate students who entered your institution as first-year students in Fall 2022 (or the preceding summer term), what percentage was enrolled at your institution as of the date your institution calculates its official enrollment in Fall 2023.

88.8%

C. FIRST-TIME, FIRST-YEAR (FRESHMAN) ADMISSION

C1-C2: Applications

C1 First-time, first-year students: Provide the number of degree-seeking, first-time, first-year students who applied, were admitted, and enrolled (fullor part-time) in Fall 2023.

· Include early decision, early action, and students who began studies during summer in this cohort.

• Applicants should include only those students who fulfilled the requirements for consideration for admission (i.e., who completed actionable applications) and who have been notified of one of the following actions: admission, non-admission, placement on waiting list, or application withdrawn (by applicant or institution).

· Admitted applicants should include wait-listed students who were subsequently offered admission.

• Since the total may include students who did not provide gender data, the detail need not sum to the total.

Total first-time, first-year men who applied	4,918		Accept Rate	23%		
Total first-time, first-year women who applied	7,226	12,144	Admit Yield	27%		
Total first-time, first-year of another gender who applied						
Total first-time, first-year men who were admitted	1,141					
Total first-time, first-year women who were admitted	1,643	2,784				
Total first-time, first-year of another gender who were admitted						
Total full-time, first-time, first-year men who enrolled	301		*The total degree-	seeking first-time first-		
Total part-time, first-time, first-year men who enrolled	0		-	vear number in B1 is as of the official fall		
				nay not match total		
Total full-time, first-time, first-year women who enrolled	437	738*				
Total part-time, first-time, first-year women who enrolled	0	730	0 0	degree-seeking first-time first-year number shown on C1 which is the total		
				n the first day of fall		
Total full-time, first-time, first-year of another gender who enrolled			classes.	in the mat day of fail		
Total part-time, first-time, first-year of another gender who enrolled			C/83353.			
		_				
Total first-time, first-year (degree-seeking) who applied	12,144					
Total first-time, first-year (degree-seeking) who were admitted	2,784					
Total first-time, first-year (degree-seeking) enrolled	738					


	In-State	Out of State	International	Total
Total first-time, first-year (degree-seeking) who applied				
Total first-time, first-year (degree-seeking) who were admitted				
Total first-time, first-year (degree-seeking) enrolled				

FT, FY ENTERING (full time & part time)			
		Prior apps who	
	Fall 23 app enroll	deferred	Total
Male	294	7	301
Female	422	15	437
Total	716	22	738

C2 First-time, first-year wait-listed students

Students who met admission requirements but whose final admission was contingent on space availability

Do you have a policy of placing students on a waiting list?



If yes, please answer the questions below for Fall 2023 admissions:

WAITING LIST	TOTAL
Number of qualified applicants offered a place on waiting list:	2,903
Number accepting a place on the waiting list:	1,343
Number of wait-listed students admitted:	15

Is your waiting list ranked?
If yes, do you release that inform

Do you release that information

	X	
mation to students?	Offered Waitlist, but not offered acceptance	2,888
to school counselors?	Offered Waitlist, AND offered acceptance	15
	Offered Waitlist TOTAL	2,903

No

C3-C5: Admission Requirements

C3 High school completion requirement

Check the appropriate box to identify your high school completion requirement for degree-seeking entering students:

Yes

High school diploma is required and GED is accepted

High school diploma is required and GED is not accepted

High school diploma or equivalent is not required

Х

Common Data Set 2023-2024

C4	D
Х	

no

loes your institution require or recommend a general college-preparatory program for degree-seeking

Require Recommend

Neither require nor recommend

C5 Distribution of high school units required and/or recommended. Specify the distribution of academic high school course units required and/or

	Units	Units
	Required	Recommended
Total academic units		
English		4
Mathematics		4
Science		4
Of these, units that must be		3
lab		3
Foreign language		4
Social studies		4
History		
Academic electives		
Computer Science		
Visual/Performing Arts		
Other (specify)		

C6-C7: Basis for Selection

C6 Do you have an open admission policy, under which virtually all secondary school graduates or students with GED equivalency diplomas are admitted without regard to academic record, test scores, or other qualifications? If so, check which applies:

Open admission policy as described above for all students

Open admission policy as described above for most students, but--

selective admission for out-of-state students

selective admission to some programs

other (explain):

C7 Relative importance of each of the following academic and nonacademic factors in your first-time, firstyear, degree-seeking general (not including programs with specific criteria) admissions decisions.

	Very Important	Important	Considered	Not Considered
Academic				
Rigor of secondary school record	Х			
Class rank		Х		
Academic GPA	Х			
Standardized test scores			Х	
Application Essay		Х		
Recommendation(s)		Х		
Nonacademic				
Interview				Х
Extracurricular activities		Х		
Talent/ability		Х		
Character/personal qualities	Х			
First generation			Х	
Alumni/ae relation				Х
Geographical residence			Х	
State residency				Х
Religious affiliation/commitment				Х
Volunteer work		Х		
Work experience		Х		
Level of applicant's interest			Х	

Please provide additional information if the importance of any specific academic or nonacademic factors differ by academic program.

C8: SAT and ACT Policies Entrance exams

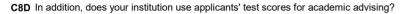
	Yes	No
Does your institution make use of SAT, ACT, or SAT Subject Test scores in		
admission decisions for first-time, first-year, degree-seeking applicants?	Х	

C8A If yes, place check marks in the appropriate boxes below to reflect your institution's policies for use in admission

			ADMISSION		
	Required to be considered for admission	Recommended	Require for Some	Not required for admission but considered if submitted	Not considered for admission, even if submitted
SAT or ACT				Х	
ACT Only				Х	
SAT Only				Х	

C8B Has been removed from the CDS.

C8C Has been removed from the CDS.





C8E Latest date by which SAT or ACT scores must be received for fall-term admission Latest date by which SAT Subject Test scores must be received for fall-term admission

February 1	
February 1	

C8F If necessary, use this space to clarify your test policies (e.g., if tests are recommended for some students, or if tests are not required of some students):

Test-optional applies to all applicants except the following: international students who have not studied in an Englishspeaking curriculum for at least three years, students who have been homeschooled, and students from schools providing evaluative summaries in lieu of grades.

C8G Please indicate which tests your institution uses for placement (e.g., state tests):

Х	SAT
Х	ACT
Х	AP
	CLEP
Х	Institutional Exam
	State Exam (specify):

Quantitative Reasoning (QR1 exam)

C9-C12: First-time, first-year Profile

Provide information for ALL enrolled, degree-seeking, full-time and part-time, first-time, first-year students enrolled in Fall 2023, including students who began studies during summer, international students/nonresidents, and students admitted under special arrangements.

C9 Percent and number of first-time, first-year students enrolled in Fall 2023 who submitted national standardized (SAT/ACT) test scores.

- · Include information for ALL enrolled, degree-seeking, first-time, first-year (freshman) students who submitted test scores.
- Do not include partial test scores (e.g., mathematics scores but not critical reading for a category of students) or combine other standardized test • Do not convert SAT scores to ACT scores and vice versa.
- If a student submitted multiple sets of scores for a single test, report this information according to how you use the data. For example: • If you consider the highest scores from either submission, use the highest combination of scores (e.g., verbal from one submission, math from

the other).

• If you average the scores, use the average to report the scores.

	Percent	Number	
Submitting SAT Scores	24%	175	175/738
Submitting ACT Scores	8%	61	61/738

For each assessment listed below, report the score that represents the 25th percentile (the score that 25 percent of the freshman population scored at or below) and the 75th percentile score (the score that 25 percent scored at or above).

		Median (50th		
Assessment	25th Percentile	Percentile)	75th Percentile	Mean
SAT Composite	1320	1380	1440	1376
SAT Evidence-Based Reading and	660	690	730	689
Writing	000	090	730	009
SAT Math	650	690	730	687
ACT Composite	30	32	33	32
ACT Math	27	28	31	29
ACT English	31	34	35	34
ACT Writing	n/a	n/a	n/a	n/a

Percent of first-time, first-year (freshman) students with scores in each range:

Score Range	SAT Evidence- Based Reading and Writing (N)	SAT Evidence- Based Reading and Writing (%)	SAT Math (N)	SAT Math (%)
700-800	86	49.1%	70	40.0%
600-699	80	45.7%	96	54.9%
500-599	7	4.0%	9	5.1%
400-499	2	1.1%		0.0%
300-399		0.0%		
200-299				
Totals should = 100%	175	100.0%	175	100.0%

	SAT Composite N	SAT Composite
Score Range		%
1400-1600	67	38.3%
1200-1399	102	58.3%
1000-1199	6	3.4%
800-999		0.0%
600-799		
400-599		
Totals should = 100%	175	100.0%

	ACT Composite	ACT Composite	ACT English			
Score Range	(N)	(%)	(N)	ACT English (%)	ACT Math (N)	ACT Math (%)
30-36	52	85.2%	52	85.2%	26	42.6%
24-29	9	14.8%	9	14.8%	34	55.7%
18-23		0.0%		0.0%	1	1.6%
12-17		0.0%		0.0%		0.0%
6-11						
Below 6						
Totals should = 100%	61	100.0%	61	100.0%	61	100.0%

C10 Percent of all degree-seeking, first-time, first-year (freshman) students who had high school class rank within each of the following ranges (report information for those students from whom you collected high school rank information)

Assessment	Percent]	
Percent in top tenth of high school graduating class	40%	40%	53/133
Percent in top quarter of high school graduating class	74%	74%	98/133
Percent in top half of high school graduating class	95%	Top half + 95%	126/133
Percent in bottom half of high school graduating class	5%	bottom half = 100% 5%	7/133
Percent in bottom quarter of high school graduating class			
Percent of total first-time, first-year (freshmen) students who submitted high			
school class rank:	18%	18%	133/738

C11 Percentage of all enrolled, degree-seeking, first-time, first-year (freshman) students who had high school grade-point averages within each of the following ranges (using 4.0 scale). Report information only for those students from whom you collected high school GPA.

Score Range	Percent
Percent who had GPA of 4.0	N/A
Percent who had GPA between 3.75 and 3.99	N/A
Percent who had GPA between 3.50 and 3.74	N/A
Percent who had GPA between 3.25 and 3.49	N/A
Percent who had GPA between 3.00 and 3.24	N/A
Percent who had GPA between 2.50 and 2.99	N/A
Percent who had GPA between 2.0 and 2.49	N/A
Percent who had GPA between 1.0 and 1.99	
	N/A
Percent who had GPA below 1.0	N/A
Totals should = 100%	0.00%

HS Type	%	Calculations
Public/Charter	56.4%	416/738
Private	33.5%	247/738
Parochial Other (e.g.,	9.5%	70/738
Homeschool)	0.3%	2/738

C12 Average high school GPA of all degree-seeking, first-time, first-year (freshman) students who submitted GPA: Percent of total first-time, first-year (freshman) students who submitted high

	N/A
n	N/A

C13-C20: Admission Policies

C13 Application Fee If your institution has waived its application fee for the Fall 2023 admission cycle please select no.


			Yes	No	1	
Does your	institution have an applica	tion fee?	X			
	Amour	nt of application fee:	\$ 65.00			
			Yes	No		
Can it be	waived for applicants with f	inancial need?	Х			
If you hav apply on-	e an application fee and line:	an on-line applicatio	on option, please	indicate policy fo	or students who	
X Same fe	ee					
Free Reduce	d					
Reduce	D		Yes	No		
	ne application fee be waiv ncial need?	ved for applicants	x			
				I	1	
C14 Applicatio	on closing date		Yes	No		
Does your	institution have an applica	tion closing date?	X]	
		Date	1			
	n closing date (fall)	January 15				
Priority Da	ite]			
				Yes	No	
C15 Are first-t	ime, first-year students a	ccepted for terms o	ther than the		Х	
C16 Notification	on to applicants of admis	sion decision sent ((fill in one only)			
On a ro	lling basis beginning (date)	:				
X By (date	e):	April 1	_			
Other:			-			
C17 Reply pol	icy for admitted applican	ts (fill in one only)				
	ply by (date):	May 1	_			
No set o Must re	date ply by May 1st or within		weeks if notified	d thereafter		
Other:			-			
Deadline f	or housing deposit (MMDD): May 1				
	housing deposit:	\$ 500.00	-			
					equired whether the st arates from the collec	
		to any outstanding				
Refundab	e if student does not enroll	?				
Yes, in	full					
Yes, in	part					
X No						
C18 Deferred	admission			Vaa	Ne	
Does your	institution allow students to	o postpone enrollmen	t after admission?	Yes	No	
,		. ,		Х		
	If yes, maximum perio	od of postponement:	2 years	-		

Common Data Set 2023-2024

C19 Early admission of high school students

If "yes," please complete the following:

Does your institution allow high school students to enroll as full-time, firsttime, first-year (freshman) students one year or more before high school graduation?



C20 Common Application: Question removed from CDS. (Initiated during 2006-2007 cycle)

C21-C22: Early Decision and Early Action Plans

C21 Early Decision

C22

Does your institution offer an early decision plan (an admission plan that permits students to apply and be notified of an admission decision well in advance of the regular notification date and that asks students to commit to attending if accepted) for first-time, first-year (freshman) applicants for fall enrollment?

Yes	No
х	

in yee, please e	simplete the relieving.				
	First or only early decision plan closing date	November 15		EARLY DECISION	<u>1</u>
					ED1= 454
				*Apps: 1005	ED2= 551
	First or only early decision plan notification date	mid-December			Total= 1005
					ED1= 300
					ED2= 119
	Other early decision plan closing date	January 15		*Accepts: 419	Total= 419
					ED1= 291
	Other carby decision plan potification data	mid Fahmuamu		*[ED2= 110
	Other early decision plan notification date	mid-February		*Enroll: 401	Total= 401
For the Fall 202	3 entering class:				
	decision applications received by your institution	1005			
,	cants admitted under early decision plan	* ED1 and ED2 apps rejected by Adm			
	l under early decision plan	but deletted to RD pool and then accepted			
	significant details about your early decision plan:	401 and possibly enrolled were excluded f above table. Stats on these apps:			
r loube provide e				ED1 Apps, N= 5	r mose apps.
				ED1 Accepts, N= 1	
				ED1 Enrolled, N= 1	
				ED2 Apps, N= 5	
				ED2 Accepts, N= 1 ED2 Enrolled, N= 1	
2 Early action				LDZ EIIIOIIeu, N- I	
		Yes	No		
Do you have a n	onbinding early action plan whereby students are notified of		X		
	blease complete the following:	L [Χ		
11 yos, 1	Early action closing date				
	Early action notification date	-			
	·	-			
		Yes	No		
		100	110		

Is your early action plan a "restrictive" plan under which you limit students

Yes	No

D. TRANSFER ADMISSION

D1-D2: Fall Applicants

D1 Does your institution enroll transfer students? (If no, please skip to Section E) If yes, may transfer students earn advanced standing credit by transferring credits earned from course work completed at other colleges/universities?

Yes	No
х	
x	

D2 Provide the number of students who applied, were admitted, and enrolled as degree-seeking transfer students in <u>Fall 2023.</u>

	Applicants	Admitted Applicants	Enrolled Applicants
Men	76	24	6
Women	115	52	18
Another Gender			
Total	191	76	24

D3-D11: Application for Admission

D3 Indicate terms for which transfers may enroll:

Х	Fall
	Winter
	Spring
	Summer

D4 Must a transfer applicant have a minimum number of credits completed or else must apply as an entering firstyear student?



the unit of measure?

D5 Indicate all items required of transfer students to apply for admission:

	Required of All	Recommended of All	Recommended of Some	Required of Some	Not Required
High school transcript	Х				
College transcript(s)	Х				
Essay or personal statement	х				
Interview					Х
Standardized test scores					Х
Statement of good standing from prior institution(s)	x				

- D6 If a minimum high school grade point average is required of transfer applicants, specify (on a 4.0 scale): N/A
- D7 If a minimum college grade point average is required of transfer applicants, specify (on a 4.0 scale): N/A
- D8 List any other application requirements specific to transfer applicants: At least one professor recommendation from current institution and mid-term report. Transfers with a 2-year degree need not supply standardized test scores.
- D9 List application priority, closing, notification, and candidate reply dates for transfer students. If applications are reviewed on a continuous or rolling basis, place a check mark in the "Rolling admission" <u>column</u>.

D9		Priority Date	Closing Date	Notification Date	Reply Date	Rolling Admission
D9	Fall		April 1		3 weeks	
D9	Winter					
D9	Spring					
D9	Summer					

Common Data Set 2023-2024

D10	Does an open admission policy, if reported, apply to	
	transfer students?	

Yes	No

D11 Describe additional requirements for transfer admission, if applicable:

D12-D17: Transfer Credit Policies

D12	Report the lowest grade earned for any	
	course that may be transferred for credit:	С

	Number	Unit Type
D13 Maximum number of credits or courses that may be transferred from a two-year institution:	60	Credits
	Number	Unit Type
D14 Maximum number of credits or courses that may be transferred from a four-year institution:	60	Credits
D15 Minimum number of credits that transfers must complete		
at your institution to earn an associate degree:	N/A	
D16 Minimum number of credits that transfers must complete at your institution to earn a bachelor's degree:	60	

D17 Describe other transfer credit policies: <u>http://www.skidmore.edu/registrar/incoming/transfer-credit-policy.php</u>

D18-D22: Military Service Transfer Credit Policies

D18 Does your institution accept the following military/veteran transfer credits:

		Yes	No
	American Council on Education (ACE)	Х	
	College Level Examination Program (CLEP)	Х	
	DANTES Subject Standardized Tests (DSST)	Х	
		Number	Unit Type
D19	Maximum number of credits or courses that may be transferred based on military education evaluated by the American Council on Education (ACE):	60	Credits
		Number	Unit Type
D20	Maximum number of credits or courses that may be transferred based on Department of Defense supported prior learning assessments (College Level Examination Program (CLEP) or DANTES Subject Standardized Tests (DSST)):	12	Credits
		Yes	No
D21	Are the military/veteran credit transfer policies published on your website?	х	
	If yes, please provide the URL where the policy can be loca https://www.skidmore.edu/registrar/incoming/transfer-credit		
D22	Describe other military/veteran transfer credit policies uniqu	ie to your institu	tion:

E. ACADEMIC OFFERINGS AND POLICIES

E1 Special study options: Identify those programs available at your institution. Refer to the glossary for definitions.

Х	Accelerated program
	Comprehensive transition and postsecondary program for students with intellectual disabilities
Х	Cross-registration
Х	Distance learning
Х	Double major
Х	Dual enrollment
	English as a Second Language (ESL)
Х	Exchange student program (domestic)
	External degree program
Х	Honors Program
Х	Independent study
Х	Internships
Х	Liberal arts/career combination
Х	Student-designed major
Х	Study abroad
Х	Teacher certification program
Х	Undergraduate Research
	Weekend college
	Other (specify):

E2 Has been removed from the CDS.

E3 Areas in which all or most students are required to complete some course

	work prior to graduation:
Х	Arts/fine arts
	Computer literacy
Х	English (including composition)
Х	Foreign languages
	History
	Physical Education
Х	Humanities
Х	Intensive writing
Х	Mathematics
	Philosophy
Х	Sciences (biological or physical)
Х	Social science
Х	Other (describe):
	Interdisciplinary

F. STUDENT LIFE

F1 Percentages of first-time, first-year degree-seeking students and degree-seeking undergraduates enrolled in Fall 2023 who fit the following categories:

	First-time, first- year students (N=735)	Undergraduates (N=2760)
Percent who are from out of state (exclude international/nonresidents from the numerator and denominator)	65% (437/676)	66% (1,672/2,521)
Percent of men who join fraternities	0%	0%
Percent of women who join sororities	0%	0%
Percent who live in college-owned, -operated, or - affiliated housing	99% (730/735)	88% (2,351/2,670)
Percent who live off campus or commute	1% (5/735)	12% (319/2,670)
Percent of students age 25 and older	0%	0.2% (12/2,760)
Average age of full-time students	18.2	19.7
Average age of all students (full- and part-time)	18.2	19.7

F2 Activities offered. Identify those programs available at your institution.

Х	Campus Ministries
X	Choral groups
	0 1
Х	Concert band
Х	Dance
Х	Drama/theater
Х	International Student Organization
Х	Jazz band
Х	Literary magazine
	Marching band
Х	Model UN
Х	Music ensembles
Х	Musical theater
Х	Opera
	Pep band
Х	Radio station
Х	Student government
Х	Student newspaper
Х	Student-run film society
Х	Symphony orchestra
Х	Television station
<u> </u>	Yearbook
	I Calbook

F3 ROTC (program offered in cooperation with Reserve Officers' Training Corps)

	Marine Option (for Naval ROTC)	On Campus	At Cooperating Institution	Name of Cooperating Institution
Army ROTC is offered:			Х	RPI, Siena
Naval ROTC is offered:				
Air Force ROTC is offered:			Х	RPI

F4 Housing: Check all types of college-owned, -operated, or -affiliated housing available for undergraduates at your institution.

Х	Coed dorms	
	Men's dorms	Living Learning Communities:
	Women's dorms	PRISM LGBTQ+ Community;
	Apartments for married students	Global Community;
Х	Apartments for single students	Women's Floor;
Х	Special housing for disabled	Multicultural Community;
	Special housing for international students	Substance Free Community;
	Fraternity/sorority housing	Gardenside Sustainability Community
	Cooperative housing	
Х	Theme housing	
Х	Wellness housing	Other Housing Options:
Х	Living Learning Communities	24 Hour Quiet
Х	Other housing options	

G. ANNUAL EXPENSES

G0 Please provide the URL of your institution's net price calculator:

Provide 2024-2025 academic year costs of attendance for the following categories that are applicable to your institution.

X Check here if your institution's 2024-2025 academic year costs of attendance are not available at this time and provide an approximate date (i.e., month/day) when your institution's final 2024-2025 academic year costs of attendance will be available: 6/1/2024

G1 Undergraduate full-time tuition, required fees, Food and housing

List the typical tuition, required fees, and Food and housing for a full-time undergraduate student for the FULL 2024-2025 academic year. (30 semester hours or 45 quarter hours for institutions that derive annual tuition by multiplying credit hour cost by number of credits).

• A full academic year refers to the period of time generally extending from September to June; usually equated to two semesters, two trimesters, three quarters, or the period covered by a four-one-four plan.

Food and housing is defined as double occupancy and 19 meals per week or the maximum meal plan.

• Required fees include only charges that all full-time students must pay that are not included in tuition (e.g., registration, health, or activity

fees.)

G1

Do *not* include optional fees (e.g., parking, laboratory use).

2023-24 Tuition and Fees

	First-Year	Undergraduates	7
PRIVATE INSTITUTIONS			UG Tuition + Required Fees
Tuition:	\$63,730	\$63,730	\$64,880
PUBLIC INSTITUTIONS			
Tuition: In-district			
Tuition: In-state (out-of-district):			
Tuition: Out-of-state:			
Tuition: Non-resident			
FOR ALL INSTITUTIONS			
Required Fees	\$1,300	\$1,150	
Food and Housing (on-campus):	\$17,340	\$17,340	
Housing Only (on-campus):	\$10,252	\$10,252]
Food Only (on-campus meal plan):	\$7,088	\$7,088	

Comprehensive tuition and Food and housing fee (if your college cannot provide separate tuition and Food and housing fees):

Other:

Required fees for first-year students include a one-time \$150 record fee for new students.

Yes

No X

Х

	Minimum	Maximum
G2 Number of credits per term a student can take for the stated		
full-time tuition.	12	18

G3	Do tuition and fees vary by year of study (e.g., sophomore,
	junior, senior)?

G4 Do tuition and fees vary by undergraduate instructional program?
If yes, what percentage of full-time undergraduates pay

more than the tuition and fees reported in G1?

N/A	

G5 Provide the estimated expenses for a typical full-time undergraduate student:

	Residents	Commuters (living at home)	Commuters (not living at home)
Books and supplies:	\$1,300	\$1,300	\$1,300
Housing only:			\$8,778
Food only:		\$3,800	\$5,884
Food and housing total*			
Transportation:	\$300	\$2,066	\$418
Other expenses:	\$1,300	\$1,400	\$1,360

* If your college cannot provide separate Food and housing figures for commuters not living at home

G6 Undergraduate per-credit-hour charges (tuition only):

PRIVATE INSTITUTIONS:	\$2,038
PUBLIC INSTITUTIONS:	
In-district:	
In-state (out-of-district):	
Out-of-state:	
NONRESIDENTS:	

H. FINANCIAL AID

Please refer to the following financial aid definitions when completing Section H.

Awarded aid: The dollar amounts offered to financial aid applicants.

Financial aid applicant: Any applicant who submits any one of the institutionally required financial aid applications/forms, such as the FAFSA.

Indebtedness: Aggregate dollar amount borrowed through any loan program (federal, state, subsidized, unsubsidized, private, etc.; excluding parent loans) while the student was enrolled at an institution. Student loans co-signed by a parent are assumed to be the responsibility of the student and should be

Institutional scholarships and grants: Endowed scholarships, annual gifts and tuition funded grants for which the institution determines the recipient.

Financial need: As determined by your institution using the federal methodology and/or your institution's own standards

Need-based aid: College-funded or college-administered award from institutional, state, federal, or other sources for which a student must have financial need to qualify. This includes both institutional and noninstitutional student aid (grants, jobs, and loans).

Need-based scholarship or grant aid: Scholarships and grants from institutional, state, federal, or other sources for which a student must have financial need to qualify.

Need-based self-help aid: Loans and jobs from institutional, state, federal, or other sources for which a student must demonstrate financial need to qualify.

Non-need-based scholarship or grant aid: Scholarships and grants, gifts, or merit-based aid from institutional, state, federal, or other sources (including unrestricted funds or gifts and endowment income) awarded solely on the basis of academic achievement, merit, or any other non-need-based reason. When reporting guestions H1 and H2, non-need-based aid that is used to meet need should be counted as need-based aid.

Note: Suggested order of precedence for counting non-need money as need-based:

- 1. Non-need institutional grants 6. Non-need outside grants
- 2. Non-need tuition waivers
- 7. Non-need student loans
- 3. Non-need athletic awards
- 8. Non-need parent loans 9. Non-need work
- 4. Non-need federal grants 5. Non-need state grants

Non-need-based self-help aid: Loans and jobs from institutional, state, or other sources for which a student need not demonstrate financial need to qualify.

Private student loans: A nonfederal loan made by a lender such as a bank, credit union or private lender used to pay for up to the annual cost of education, less any financial aid received.

External scholarships and grants: Scholarships and grants received from outside (private) sources that students bring with them (e.g., Kiwanis, National Merit scholarships). The institution may process paperwork to receive the dollars, but it has no role in determining the recipient or the dollar amount Work study and employment: Federal and state work study aid, and any employment packaged by your institution in financial aid awards.

DO NOT INCLUDE ANY AID RELATED TO THE CARES ACT OR UNIQUE THE COVID-19 PANDEMIC

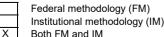
Aid Awarded to Enrolled Undergraduates

- H1 Enter total dollar amounts awarded to enrolled full-time and less than full-time degree-seeking undergraduates (using the same cohort reported in CDS Question B1, "total degree-seeking" undergraduates) in the following categories.
 - If the data being reported are final figures for the 2022-2023 academic year (see the next item below), use the 2022-2023 academic year's CDS Question B1 cohort.
 - Include aid awarded to international students (i.e., those not qualifying for federal aid).
 - Aid that is non-need-based but that was used to meet need should be reported in the need-based aid column

For a suggested order of precedence in assigning categories of aid to cover need, see the entry for "non-need-based scholarship or grant aid" on the last page of the definitions section.

Do NOT include any aid related to the CARES Act or unique to the COVID-19 pandemic.

	2023-2024 estimated	2022-2023 Final
Indicate the academic year for which data are reported for items H1 , H2 , H2A , and H6 below:	х	
Which needs-analysis methodology does your institution use in awardir	ng institutional aid	? (Formerly H3)



Both FM and IM

Common Data Set 2023-2024		
	Need-based (Include non- need-based aid use to meet need.)	Non-need- based (Exclude non- need-based aid use to meet need.)
Scholarships/Grants		
Federal	\$2,435,509	\$0
State all states, not only the state in which your institution is located	\$1,542,727	\$30,750
Institutional: Endowed scholarships, annual gifts and tuition funded grants, awarded by the college, excluding athletic aid and tuition waivers (which are reported below).	\$71,048,033	\$1,145,000
Scholarships/grants from external sources (e.g. Kiwanis,	. , ,	. , ,
National Merit) not awarded by the college	\$0	\$1,331,127
Total Scholarships/Grants	\$75,026,269	\$2,506,877
Self-Help		
Student loans from all sources (excluding parent loans)	\$2,982,100	\$4,215,390
Federal Work-Study	\$690,646	
State and other (e.g., institutional) work-study/employment (Note:		
Excludes Federal Work-Study captured above.)	\$1,349,822	\$25,743
Total Self-Help	\$5,022,568	.,,,
Parent Loans	\$0	\$2,887,574
Tuition Waivers		
Note: Reporting is optional. Report tuition waivers in this row if you		
choose to report them. Do not report tuition waivers elsewhere.	\$0	N/A
Athletic Awards	\$0	\$0

H2 Number of Enrolled Students Awarded Aid: List the number of degree-seeking full-time and less-thanfull-time undergraduates who applied for and were awarded financial aid from any source.

- Aid that is non-need-based but that was used to meet need should be counted as need-• based aid.
- Numbers should reflect the cohort awarded the dollars reported in H1. •
- In the chart below, students may be counted in more than one row, and full-time, first-time, first-year students should also be counted as full-time undergraduates.

Do NOT include any aid related to the CARES Act or unique to the COVID-19 pandemic. •

		Full-time First-time First-year	Full-time Undergrad (Incl FY)	Less Than Full-time Undergrad
Α	Number of degree-seeking undergraduate students (CDS Item B1 if reporting on Fall 2023 cohort)	735	2,735	25
в	Number of students in line a who applied for need- based financial aid	434	1,540	4
С	Number of students in line b who were determined to have financial need	364	1,415	3
D	Number of students in line c who were awarded any financial aid	364	1,415	3
E	Number of students in line d who were awarded any need-based scholarship or grant aid	364	1,415	3
F	Number of students in line d who were awarded any need-based self-help aid	326	1,268	3
G	Number of students in line d who were awarded any non-need-based scholarship or grant aid	19	59	0
н	Number of students in line d whose need was fully met (exclude PLUS loans, unsubsidized loans, and private alternative loans)	364	1,393	3
I	On average, the percentage of need that was met of students who were awarded any need-based aid. Exclude any aid that was awarded in excess of need as well as any resources that were awarded to replace EFC (PLUS loans, unsubsidized loans, and private alternative loans)	100.0%	98.0%	100.0%
J	The average financial aid package of those in line d . Exclude any resources that were awarded to replace EFC <u>(PLUS loans, unsubsidized loans, and private</u> alternative loans)	\$ 59,000	\$ 58,000	\$ 33,500
ĸ	Average need-based scholarship and grant award of those in line e	\$ 53,700	\$ 52,400	\$ 23,400

Common Data Set 2023-2024

	Average need-based self-help award (<u>excluding PLUS</u> <u>loans, unsubsidized loans, and private alternative loans</u>) of those in line f	\$ 5,500	\$ 5,700	\$ 7,600
М	Average need-based loan (<u>excluding PLUS loans.</u> <u>unsubsidized loans, and private alternative loans</u>) of those in line f who were awarded a need-based loan	\$ 1,950	\$ 2,600	\$ 3,750
*	Number of this year's students eligible for <u>Pell Grants</u>	88	353	0
*	Percentage of this year's students eligible for <u>Pell</u> <u>Grants</u>	12.0%	12.9%	0.0%

H2A Number of Enrolled Students Awarded Non-need-based Scholarships and Grants: List the number of degree-seeking full-time and less-than-full-time undergraduates who had no financial need and who were awarded institutional non-need-based scholarship or grant aid.

- Numbers should reflect the cohort awarded the dollars reported in H1.
- In the chart below, students may be counted in more than one row, and full-time first-year students should also be counted as full-time undergraduates.

• Do NOT include any aid related to the CARES Act or unique to the COVID-19 pandemic.

		First-time Full-time First-Year	Full-time Undergrad (FY)	Less Than Full-time Undergrad
N	Number of students in line a who had no financial need and who were awarded institutional non-need-based scholarship or grant aid (exclude those who were awarded athletic awards and tuition benefits)	3	10	0
0	Average dollar amount of institutional non-need-based scholarship and grant aid awarded to students in line n	\$ 20,000	\$ 16,500	\$ O
	Number of students in line a who were awarded an institutional non-need-based athletic scholarship or grant	0	0	0
	Average dollar amount of institutional non-need-based athletic scholarships and grants awarded to students in line p	\$ 0	\$ O	\$ O

Note: These are the graduates and loan types to include and exclude in order to fill out CDS H4 and H5.

Include:

- 2023 undergraduate class: all students who started at your institution as first-time students and received a bachelor's degree between July 1, 2022 and June 30, 2023.
- Only loans made to students who borrowed while enrolled at your institution.
- · Co-signed loans.

Exclude

٠

- Students who transferred in.
- Money borrowed at other institutions.
- Parent loans
- Students who did not graduate or who graduated with another degree or certificate (but no bachelor's degree).
- Any aid related to the CARE Act or unique the COVID-19 pandemic.
- H4 Provide the number of students in the 2023 undergraduate class who started at your institution as first-time students and received a bachelor's degree between July 1, 2022 and June 30, 2023. Exclude students who transferred into your institution.

592

Common Data Set 2023-2024

H5. Number and percent of students in class (defined in H4 above) borrowing from federal, non-federal, and any loan sources, and the average (or mean) amount borrowed.

- . The "Average per-undergraduate-borrower cumulative principal borrowed," is designed to provide better information about student borrowing from federal and nonfederal (institutional, state, commercial) sources.
- The numbers, percentages, and averages for each row should be based only on the loan source specified .

for

the particular row. For example, the federal loans average (row b) should only be the cumulative average of federal loans and the private loans average (row e) should only be the cumulative average of private loans

Source/Type of Loan		Number in the class (defined in H4 above) who borrowed from the types of loans specified in the first column	Percent of the class (defined above) who borrowed from the types of loans specified in the first column (nearest 1%)	Average per- undergraduate- borrower cumulative principal borrowed from the types of loans specified in the first column (nearest \$1)	Median per- undergraduate- borrower cumulative principal borrowed from the types of loans specified in the first column (nearest \$1)
A	Any loan program: Federal Perkins, Federal Stafford Subsidized and Unsubsidized, institutional, state, private loans that your institution is aware of, etc. Include both Federal Direct Student Loans and Federal Family Education Loans.	260	44%	\$25,396	\$20,882
в	Federal loan programs: Federal Perkins, Federal Stafford Subsidized and Unsubsidized. Include both Federal Direct Student Loans and Federal Family Education Loans.	253	43%	\$19,231	\$20,500
С	Institutional loan programs.	0	0%	\$0	\$0
D	State loan programs.	0	0%	\$0	\$0
Е	Private student loans made by a bank or lender.	30	5%	\$56,434	\$50,170

Aid to Undergraduate Degree-seeking Nonresidents

· Report numbers and dollar amounts for the same academic year checked in item H1

Indicate your institution's policy regarding institutional scholarship and grant aid for undergraduate degree-H6 seeking nonresident:

Х	
Х	I
	ľ

Institutional need-based scholarship or grant aid is available Institutional non-need-based scholarship or grant aid is available Institutional scholarship or grant aid is not available If institutional financial aid is available for undergraduate degree-seeking nonresidents, provide the number of undergraduate degree-seeking nonresidents who were awarded need-based or non-need-based aid: 102 Average dollar amount of institutional financial aid awarded to undergraduate degreeseeking nonresidents: \$72,426 Total dollar amount of institutional financial aid awarded to undergraduate degreeseeking nonresidents: \$7,387,507 Check off all financial aid forms nonresident first-year financial aid applicants must submit:

Х	Institution's own financial aid form
	CSS Profile
	International Student's Financial Aid Application
	International Student's Certification of Finances
	Other (specify):

H7

Common Data Set 2023-2024

Process for First-Year Students

H8 Check off all financial aid forms domestic first-year financial aid applicants must submit:

X	FAFSA Institution's own financial aid form CSS Profile State aid form Business/Farm Supplement Other (specify):
H9	Indicate filing dates for first-year students:

Priority date for filing required financial aid forms:

Deadline for filing required financial aid forms: January 15

No deadline for filing required forms
(applications processed on a rolling basis)

H10 Indicate notification dates for first-year students (answer a or b):

a) Students notified on or about (date): April 1 b) Students notified on a rolling basis: Yes

No

If yes, starting date:

H11 Indicate reply dates:

Stud	Students must reply by (date):	
or wi	hin weeks of notification.	

Types of Aid Available

Please check off all types of aid available to undergraduates at your institution:

H12 Loans

Х

X X	Direct Subsidized Stafford Loans Direct Unsubsidized Stafford Loans
X	Direct PLUS Loans
Х	Federal Perkins Loans
	Federal Nursing Loans
Х	State Loans
	College/university loans from institutional funds
	Other (specify):

H13 Need Based Scholarships and Grants

Х	[
Х	
Х	
Х	
Х	
	ĺ

Federal Pell SEOG State scholarships/grants Private scholarships College/university scholarship or grant aid from institutional funds United Negro College Fund Federal Nursing Scholarship Other (specify):

Common Data Set 2023-2024

H14 Check off criteria used in awarding institutional aid. Check all that apply.

	Non-Need Based	Need-Based
Academics		Х
Alumni affiliation		
Art		
Athletics		
Job skills		
ROTC		
Leadership		Х
Minority status		
Music/drama	Х	
Religious affiliation		
State/district residency		

H15 If your institution has recently implemented any major financial aid policy, program, or initiative to make your institution more affordable to incoming students such as replacing loans with grants, or waiving costs for families below a certain income level please provide details below:

Are these policies related to the COVID-19 pandemic?



I. INSTRUCTIONAL FACULTY AND CLASS SIZE

I-1. Please report the number of instructional faculty members in each category for Fall 2023. Include faculty who are on your institution's payroll on the census date your institution uses for IPEDS/AAUP

The following definition of full-time instructional faculty is used by the American Association of University Professors (AAUP) in its annual Faculty Compensation Survey (the part time definitions are not used by AAUP). Instructional Faculty is defined as those members of the instructional-research staff whose major regular assignment is instruction, including those with released time for research. Use the chart below to determine inclusions and exclusions:

		Full-time	Part-time
A	Instructional faculty in preclinical and clinical medicine, faculty who are not paid (e.g., those who donate their services or are in the military), or research-only faculty, post-doctoral fellows, or pre-doctoral fellows	Exclude	Include only if they teach one or more non- clinical credit courses
в	Administrative officers with titles such as dean of students, librarian, registrar, coach, and the like, even though they may devote part of their time to classHousing instruction and may have faculty status	Exclude	Include if they teach one or more non- clinical credit courses
С	Other administrators/staff who teach one or more non-clinical credit courses even though they do not have faculty status	Exclude	Include
D	Undergraduate or graduate students who assist in the instruction of courses, but have titles such as teaching assistant, teaching fellow, and the like	Exclude	Exclude
Е	Faculty on sabbatical or leave with pay	Include	Exclude
F	Faculty on leave without pay	Exclude	Exclude
G	Replacement faculty for faculty on sabbatical leave or leave with pay	Exclude	Include

Full-time instructional faculty: faculty employed on a full-time basis for instruction (including those with released time for research)

Part-time instructional faculty: Adjuncts and other instructors being paid solely for part-time classHousing instruction. Also includes full-time faculty teaching less than two semesters, three quarters, two trimesters, or two four-month sessions. Employees who are not considered full-time instruction faculty but who teach one or more non-clinical credit courses may be counted as part-time faculty.

Minority faculty: includes faculty who designate themselves as Black, non-Hispanic; American Indian or Alaska Native; Asian, Native Hawaiian or other Pacific Islander, or Hispanic.

Doctorate: includes such degrees as Doctor of Philosophy, Doctor of Education, Doctor of Juridical Science, and Doctor of Public Health in any field such as arts, sciences, education, engineering, business, and public administration. Also includes terminal degrees formerly designated as "first professional," including dentistry (DDS or DMD), medicine (MD), optometry (OD), osteopathic medicine (DO), pharmacy (DPharm or BPharm), podiatric medicine (DPM), veterinary medicine (DVM), chiropractic (DC or DCM), or law (JD).

Terminal master's degree: a master's degree that is considered the highest degree in a field: example, M. Arch (in architecture) and MFA (master of fine arts in art or theater).

I-1.				Full-Time	Part-Time	Total
	Α	Total number of instructional faculty		288	115	403
	В	Total number who are members of minority groups	oups	72	20	92
	С	Total number who are women		161	56	217
	D	Total number who are men		127	59	186
	Е	Total number who are nonresidents (internatio	nal)	1	1	2
	F	Total number with doctorate, or other terminal	degree	258	28	286
	G	Total number whose highest degree is a maste	er's but not a terminal			
	G	master's		22	44	66
	Н	Total number whose highest degree is a bach	elor's	7	29	36
		Total number whose highest degree is unknow	vn or other (Note:			
	I	Items f , g , h , and i must sum up to item a .)		1	14	15
		Total number in stand-alone graduate/profess				
	J	^J which faculty teach virtually only graduate-level students			0	0
	Κ	Total number whose highest degree is a docto	orate	232	20	252
			FTE faculty =	326.3		

I-2. Student to Faculty Ratio

Report the Fall 2023 ratio of full-time equivalent students (full-time plus 1/3 part time) to full-time equivalent instructional faculty (full time plus 1/3 part time). In the ratio calculations, exclude both faculty and students in stand-alone graduate or professional programs such as medicine, law, veterinary, dentistry, social work, business, or public health in which faculty teach virtually only graduate level

• Do not count undergraduate or graduate student teaching assistants as faculty.

Fall 2023 Student to Faculty ratio	8.1	to 1	(based on	2,648.3	students
			and	326.3	faculty).

Common Data Set 2023-2024

I-3. Undergraduate Class Size

In the table below, please use the following definitions to report information about the size of classes and class sections offered in the Fall 2023 term.

Please include classes that have been moved online in response to the COVID-19 pandemic.

Class Sections: A class section is an organized course offered for credit, identified by discipline and number, meeting at a stated time or times in a classHousing or similar setting, and not a subsection such as a laboratory or discussion session. Undergraduate class sections are defined as any sections in which at least one degree-seeking undergraduate student is enrolled for credit. Exclude distance learning classes and noncredit classes and individual instruction such as dissertation or thesis research, music instruction, or one-to-one readings. Exclude students in independent study, co-operative programs, internships, foreign language taped tutor sessions, practicums, and all students in one-on-one classes. Each class section should be counted only once and should not be duplicated because of course catalog cross-listings.

Class Subsections: A class subsection includes any subsection of a course, such as laboratory, recitation, and discussion subsections that are supplementary in nature and are scheduled to meet separately from the lecture portion of the course. Undergraduate subsections are defined as any subsections of courses in which degree-seeking undergraduate students enrolled for credit. As above, exclude noncredit classes and individual instruction such as dissertation or thesis research, music instruction, or one-to-one readings. Each class subsection should be counted only once and should not

Using the above definitions, please report for each of the following class-size intervals the number of *class sections* and *class subsections* offered in Fall 2023. For example, a lecture class with 800 students who met at another time in 40 separate labs with 20 students should be counted once in the "100+" column in the class section column and 40 times under the "20-29" column of the class subsections table.

Number of Class Sections with Undergraduates Enrolled

Undergraduate Class Size (provide numbers)

	2-9	10-19	20-29	30-39	40-49	50-99	100+	Total
CLASS SECTIONS	131	407	165	17	1	3	1	725
	2-9	10-19	20-29	30-39	40-49	50-99	100+	Total

<u>Average</u> Class Section Size = 16.1 <u>Median</u> Class Section Size = 16

Class Sections:

%< 20	74.2%
%< 30	97.0%
%>= 50	0.6%

,	Class	Sub	Sections:

%< 20		89.3%	
%< 30		100.0%	
%>= 50		0.0%	

J. Disciplinary areas of DEGREES CONFERRED

J1 Degrees conferred between July 1, 2022 and June 30, 2023

For each of the following discipline areas, provide the percentage of diplomas/certificates, associate, and bachelor's degrees awarded. To determine the percentage, use majors, not headcount (e.g., students with one degree but a double major will be represented twice). Calculate the percentage from your institution's IPEDS Completions by using the sum of 1st and 2nd majors for each CIP code as the numerator and the sum of the Grand Total by 1st Majors and the Grand Total by 2nd major as the denominator. If you prefer, you can compute the percentages using 1st

Category	Diploma/ Certificates	Associate	Bachelor's Major 1 (N)	Bachelor's Major 1 (%)	Bachelor's Major 1&2	Bachelor's Major 1&2	CIP 2020 Categories
	Certificates				(N)	(%)	to Include
Agriculture							01
Natural resources and conservation			27	4.4%	31	4.3%	03
Architecture							04
Area, ethnic, and gender studies			11	1.8%	16	2.2%	05
Communication/journalism							09
Communication technologies							10
Computer and information sciences			21	3.4%	25	3.4%	11
Personal and culinary services							12
Education			12	1.9%	12	1.7%	13
Engineering							14
Engineering technologies							15
Foreign languages, literatures, and			7	1.1%	18	2.5%	16
linguistics							
Family and consumer sciences							19
Law/legal studies							22
English			30	4.9%	36	5.0%	23
Liberal arts/general studies			9	1.5%	10	1.4%	24
Library science							25
Biological/life sciences			69	11.2%	78	10.8%	26
Mathematics and statistics			10	1.6%	12	1.7%	27
Military science and military technologies							28 & 29
Interdisciplinary studies							30
Parks and recreation							31
Philosophy and religious studies			11	1.8%	17	2.3%	38
Theology and religious vocations							39
Physical sciences			24	3.9%	26	3.6%	40
Science technologies							41
Psychology			82	13.3%	98	13.5%	42
Homeland Security, law enforcement,							43
firefighting, and protective services							
Public administration and social services			16	2.6%	16	2.2%	44
Social sciences			101	16.4%	119	16.4%	45
Construction trades							46
Mechanic and repair technologies							47
Precision production							48
Transportation and materials moving							49
Visual and performing arts			66	10.7%	82	11.3%	50
Health professions and related programs							51
Business/marketing			104	16.9%	108	14.9%	52
History			17	2.8%	21	2.9%	54
Other							
TOTAL (should = 100%)	0.00%	0.00%	617	100.0%	725	100.0%	

Institutional Finances:

a. The market value of the total endowment at your institution as of June 30, 2023 :

b. The market value of the total endowment at your institution as of May 31, 2023 :

446.4 Million

428.9 Million (Skidmore fiscal year end)

Athletics

Membership: NCAA Division III; Liberty League Nickname: Thoroughbreds

Nickname: Thoroughbreds	Interco	Intercollegiate Intramural		Club Sports		
	Men	Women	Men	Women	Men	Women
Archery						
Badminton					Y	Y
Baseball	Y					
Basketball	Y	Y	Y	Y	Y	Y
Bowling						
Boxing						
Cheerleading						
Cricket						
Cross-country					Y	Y
Cycling						
Diving	Y	Y				
Equestrian	- · ·	Ý				
Fencing		· ·				
Field hockey	-	Y				
Football (tackle)		<u> '</u>				+
Football (non-tackle)		┼───┨				+
Golf	Y	┦				
Gymnastics	Ť	┤──┨				
Handball	_	1 1				-
	Y				Y	Y
Ice hockey	ř				ř	ř
Indoor Track						
Judo		N/				-
Lacrosse	Y	Y				N N
Martial Arts					Y	Y
Polo					Y	Y
Racquetball			Co	o-ed		
Rifle						
Rodeo						
Rowing (crew)	Y	Y				
Rugby						
Sailing						Y
Skiing (cross-country)						Y
Skiing (downhill)					Y	Y
Snow Fooding					Y	Y
Soccer	Y	Y	Co	p-ed	Y	Y
Softball		Y				
Squash						
Swimming	Y	Y				
Synchronized Swimming						
Table tennis					Y	Y
Tennis	Y	Y	Co	p-ed		
Track and field		1				
Triathalon		1				
Ultimate (frisbee)		<u> </u>				Ý
Volleyball		Y	Сс	p-ed		
Water polo						1
Weight lifting		1				1
Wrestling		┼───┨				1
The sung						1

Majors offered by CIP code

Major Name	CIP Code	CIP Code Description
Environmental Studies		Environmental Studies
Environmental Science		Environmental Science
American Studies		American/United States Studies/Civilization
Asian Studies	05.0103	Asian Studies/Civilization
Gender Studies	05.0299	Ethnic, Cultural Minority, and Gender Studies, Other
Computer Science		Computer and Information Sciences, General
Education Studies		Elementary Education and Teaching
German		German Language and Literature
French	16.0901	• •
Spanish	16.0905	Spanish Language and Literature
Classics		Classics Lang, Literatures, Linguistics, General
English	23.0101	•
Self-Determined	24.0101	Liberal Arts and Sciences/Liberal Studies
Biology	26.0101	Biology/Biological Sciences, General
Health and Human		
Physiological Sciences	26.0908	Exercise Physiology
Neuroscience	26.1501	Neuroscience
Mathematics	27.0101	Mathematics, General
Philosophy	38.0101	Philosophy
Religious Studies	38.0201	Religion/Religious Studies
Chemistry	40.0501	Chemistry, General
Geosciences	40.0601	Geology/Earth Science, General
Physics	40.0801	Physics, General
Psychology	42.2704	Experimental Psychology
Social Work	44.0701	Social Work
Anthropology	45.0201	Anthropology
Economics	45.0603	Econometrics and Quantitative Economics
International Affairs	45.0901	International Relations and Affairs
Political Science	45.1001	Political Science and Government, General
Sociology	45.1101	Sociology
Political Science-French	45.9999	Social Sciences, Other
Political Science-German	45.9999	Social Sciences, Other
Political Science-Spanish	45.9999	Social Sciences, Other
Dance	50.0301	Dance, General
Theater	50.0501	Drama and Dramatics/Theatre Arts,
History of Art	50.0703	Art History, Criticism and Conservation
Art	50.0799	Fine Arts and Art Studies, Other
Music	50.0902	Music History, Literature, and Theory
Business	52.0101	Bus/Commerce, General
Business-French	52.9999	Bus, Manage, Marketing, Rel Support Serv, Other
Business-German	52.9999	Bus, Manage, Marketing, Rel Support Serv, Other
Business-Spanish	52.9999	Bus, Manage, Marketing, Rel Support Serv, Other
History	54.0101	History, General

Minors offered by CIP code

Minor Name	CIP Code	CIP Code Description
Environmental Studies and Sci.	03.0101	Natural Resources/Conservation, General
American Studies	05.0102	American/United States Studies/Civilization
Asian Studies	05.0103	Asian Studies/Civilization
Latin American Studies	05.0107	Latin American Studies
Black Studies	05.0201	African American/Black Studies
Gender Studies	05.0299	Ethnic, Cultural Minority, and Gender Studies, Other
Media and Film Studies	09.0102	Mass Communication/Media Studies
Computer Science	11.0101	Computer and Information Sciences, General
Education Studies	13.1202	Elementary Education and Teaching
Chinese	16.0301	Chinese Language and Literature
Japanese	16.0302	Japanese Language and Literature
German	16.0501	German Language and Literature
French	16.0901	French Language and Literature
Italian	16.0902	Italian Language and Literature
Spanish	16.0905	Spanish Language and Literature
Classics	16.1200	Classics Lang, Literatures, Linguistics, General
English	23.0101	English Language and Literature, General
Biology	26.0101	Biology/Biological Sciences, General
Health and Human		
Physiological Sciences	26.0908	Exercise Physiology
Mathematics	27.0101	Mathematics, General
Statistics	27.0501	Statistics, General
Intergroup Relations	30.2301	Intercultural/Multicultural and Diversity Studies
Philosophy	38.0101	Philosophy
Religious Studies	38.0201	Religion/Religious Studies
Chemistry	40.0501	Chemistry, General
Geosciences	40.0601	Geology/Earth Science, General
Physics	40.0801	Physics, General
Anthropology	45.0201	Anthropology
Economics	45.0601	Economics, General
International Affairs	45.0901	International Relations and Affairs
Political Science	45.1001	Political Science and Government, General
Sociology	45.1101	Sociology
Dance	50.0301	Dance, General
Theater	50.0501	Drama and Dramatics/Theatre Arts,
Art History	50.0703	Art History, Criticism and Conservation
Arts Administration		Arts, Entertainment, and Media Management, General
Art (Studio)	50.0799	Fine Arts and Art Studies, Other
Music		Music History, Literature, and Theory
Business		Bus/Commerce, General
Entrepreneurship	52.0701	
History	54.0101	

Common Data Set Definitions

All definitions related to the financial aid section appear at the end of the Definitions document.

Items preceded by an asterisk (*) represent definitions agreed to among publishers which do not appear on the CDS document but may be present on individual publishers' surveys.

Additional guidance for some terms, particularly those common with the IPEDS survey, may be found here:

https://surveys.nces.ed.gov/ipeds/public/glossary

*Academic advisement: Plan under which each student is assigned to a faculty member or a trained adviser, who, through regular meetings, helps the student plan and implement immediate and long-term academic and vocational goals.

Accelerated program: Completion of a college program of study in fewer than the usual number of years, most often by attending summer sessions and carrying extra courses during the regular academic term.

Admitted student: Applicant who is offered admission to a degree-granting program at your institution.

*Adult student services: Admission assistance, support, orientation, and other services expressly for adults who have started college for the first time, or who are re-entering after a lapse of a few years.

American Indian or Alaska Native: A person having origins in any of the original peoples of North and South America (including Central America) and maintaining tribal affiliation or community attachment.

Applicant (first-time, first year): An individual who has fulfilled the institution's requirements to be considered for admission (including payment or waiving of the application fee, if any) and who has been notified of one of the following actions: admission, nonadmission, placement on waiting list, or application withdrawn (by applicant or institution).

Application fee: That amount of money that an institution charges for processing a student's application for acceptance. This amount is *not* creditable toward tuition and required fees, nor is it refundable if the student is not admitted to the institution.

Asian: A person having origins in any of the original peoples of the Far East, Southeast Asia, or the Indian subcontinent, including, for example, Cambodia, China, India, Japan, Korea, Malaysia, Pakistan, the Philippine Islands, Thailand, and Vietnam.

Associate degree: An award that normally requires at least two but less than four years of full-time equivalent college work.

Bachelor's degree: An award (baccalaureate or equivalent degree, as determined by the Secretary of the U.S. Department of Education) that normally requires at least four years but *not* more than five years of full-time equivalent college-level work. This includes ALL bachelor's degrees conferred in a five-year cooperative (work-study plan) program. (A cooperative plan provides for alternate class attendance and employment in business, industry, or government; thus, it allows students to combine actual work experience with their college studies.) Also, it includes bachelor's degrees in which the normal four years of work are completed in three years.

Black or African American: A person having origins in any of the black racial groups of Africa.

Board (charges): Assume average cost for 19 meals per week or the maximum meal plan.

Books and supplies (costs): Average cost of books and supplies. Do not include unusual costs for special groups of students (e.g., engineering or art majors), unless they constitute the majority of students at your institution.

Calendar system: The method by which an institution structures most of its courses for the academic year.

Campus Ministry: Religious student organizations (denominational or nondenominational) devoted to fostering religious life on college campuses. May also refer to Campus Crusade for Christ, an interdenominational Christian organization.

*Career and placement services: A range of services, including (often) the following: coordination of visits of employers to campus; aptitude and vocational testing; interest inventories, personal counseling; help in resume writing, interviewing, launching the job search; listings for those students desiring employment and those seeking permanent positions; establishment of a permanent reference folder; career resource materials.

Carnegie units: One year of study or the equivalent in a secondary school subject.

Certificate: See Postsecondary award, certificate, or diploma.

Class rank: The relative numerical position of a student in his or her graduating class, calculated by the high school on the basis of grade-point average, whether weighted or unweighted.

College-preparatory program: Courses in academic subjects (English, history and social studies, foreign languages, mathematics, science, and the arts) that stress preparation for college or university study.

Common Application: The standard application form distributed by the National Association of Secondary School Principals for a large number of private colleges who are members of the Common Application Group.

*Community service program: Referral center for students wishing to perform volunteer work in the community or participate in volunteer activities coordinated by academic departments.

Commuter: A student who lives off campus in housing that is not owned by, operated by, or affiliated with the college. This category includes students who commute from home and students who have moved to the area to attend college.

Comprehensive transition and postsecondary program for students with intellectual disabilities: Programs designed to support postsecondary students with intellectual disabilities obtain instruction in academic, career and technical, and independent living subjects in preparation for employment.

Clock hour: A unit of measure that represents an hour of scheduled instruction given to students. Also referred to as contact hour.

Common Data Set 2023-2024

Continuous basis (for program enrollment): A calendar system classification that is used by institutions that enroll students at any time during the academic year. For example, a cosmetology school or a word processing school might allow students to enroll and begin studies at various times, with no requirement that classes begin on a certain date.

Cooperative education program: A program that provides for alternate class attendance and employment in business, industry, or government.

Cooperative housing: College-owned, -operated, or -affiliated housing in which students share food and housing expenses and participate in household chores to reduce living expenses.

*Counseling service: Activities designed to assist students in making plans and decisions related to their education, career, or personal development.

Credit: Recognition of attendance or performance in an instructional activity (course or program) that can be applied by a recipient toward the requirements for a degree, diploma, certificate, or recognized postsecondary credential.

Credit course: A course that, if successfully completed, can be applied toward the number of courses required for achieving a degree, diploma, certificate, or other recognized postsecondary credential.

Credit hour: A unit of measure representing an hour (50 minutes) of instruction over a 15-week period in a semester or trimester system or a 10-week period in a quarter system. It is applied toward the total number of hours needed for completing the requirements of a degree, diploma, certificate, or recognized postsecondary credential.

Cross-registration: A system whereby students enrolled at one institution may take courses at another institution without having to apply to the second institution.

Deferred admission: The practice of permitting admitted students to postpone enrollment, usually for a period of one academic term or one year.

Degree: An award conferred by a college, university, or other postsecondary education institution as official recognition for the successful completion of a program of studies.

Degree-seeking students: Students enrolled in courses for credit who are recognized by the institution as seeking a degree or recognized postsecondary credential. At the undergraduate level, this is intended to include students enrolled in vocational or occupational programs.

Differs by program (calendar system): A calendar system classification that is used by institutions that have occupational/vocational programs of varying length. These schools may enroll students at specific times depending on the program desired. For example, a school might offer a twomonth program in January, March, May, September, and November; and a three-month program in January, April, and October.

Diploma: See Postsecondary award, certificate, or diploma.

Distance learning: An option for earning course credit at off-campus locations via cable television, internet, satellite classes, videotapes, correspondence courses, or other means.

Doctor's degree-research/scholarship: A Ph.D. or other doctor's degree that requires advanced work beyond the master's level, including the preparation and defense of a dissertation based on original research, or the planning and execution of an original project demonstrating substantial artistic or scholarly achievement. Some examples of this type of degree may include Ed.D., D.M.A., D.B.A., D.Sc., D.A., or D.M, and others, as designated by the awarding institution.

Doctor's degree-professional practice: A doctor's degree that is conferred upon completion of a program providing the knowledge and skills for the recognition, credential, or license required for professional practice. The degree is awarded after a period of study such that the total time to the degree, including both pre-professional and professional preparation, equals at least six full-time equivalent academic years. Some of these degrees were formerly classified as "first-professional" and may include: Chiropractic (D.C. or D.C.M.); Dentistry (D.D.S. or D.M.D.); Law (L.L.B. or J.D.); Medicine (M.D.); Optometry (O.D.); Osteopathic Medicine (D.O); Pharmacy (Pharm.D.); Podiatry (D.P.M., Pod.D., D.P.); or, Veterinary Medicine (D.V.M.), and others, as designated by the awarding institution.

Doctor's degree-other: A doctor's degree that does not meet the definition of a doctor's degree - research/scholarship or a doctor's degree - professional practice.

Double major: Program in which students may complete two undergraduate programs of study simultaneously.

Dual enrollment: A program through which high school students may enroll in college courses while still enrolled in high school. Students are not required to apply for admission to the college in order to participate.

Early action plan: An admission plan that allows students to apply and be notified of an admission decision well in advance of the regular notification dates. If admitted, the candidate is not committed to enroll; the student may reply to the offer under the college's regular reply policy.

Early admission: A policy under which students who have not completed high school are admitted and enroll full time in college, usually after completion of their junior year.

Early decision plan: A plan that permits students to apply and be notified of an admission decision (and financial aid offer if applicable) well in advance of the regular notification date. Applicants agree to accept an offer of admission and, if admitted, to withdraw their applications from other colleges. There are three possible decisions for early decision applicants: admitted, denied, or not admitted but forwarded for consideration with the regular applicant pool, without prejudice.

English as a Second Language (ESL): A course of study designed specifically for students whose native language is not English.

Exchange student program-domestic: Any arrangement between a student and a college that permits study for a semester or more at another college in the United States without extending the amount of time required for a degree. See also Study abroad.

Common Data Set 2023-2024

External degree program: A program of study in which students earn credits toward a degree through independent study, college courses, proficiency examinations, and personal experience. External degree programs require minimal or no classroom attendance.

Extracurricular activities (as admission factor): Special consideration in the admissions process given for participation in both school and nonschool-related activities of interest to the college, such as clubs, hobbies, student government, athletics, performing arts, etc.

First-time student: A student attending any institution for the first time at the level enrolled. Includes students enrolled in the fall term who attended a postsecondary institution for the first time at the same level in the prior summer term. Also includes students who entered with advanced standing (college credit earned before graduation from high school).

First-time, first-year student: A student attending any institution for the first time at the undergraduate level. Includes students enrolled in the fall term who attended college for the first time in the prior summer term. Also includes students who entered with advanced standing (college credits earned before graduation from high school).

First-year student: A student who has completed less than the equivalent of 1 full year of undergraduate work; that is, less than 30 semester hours (in a 120-hour degree program) or less than 900 clock hours.

*New student orientation: Orientation addressing the academic, social, emotional, and intellectual issues involved in beginning college. May be a few hours or a few days in length; at some colleges, there is a fee.

Full-time student (undergraduate): A student enrolled for 12 or more semester credits, 12 or more quarter credits, or 24 or more clock hours a week each term.

Geographical residence (as admission factor): Special consideration in the admission process given to students from a particular region, state, or country of residence.

Grade-point average (academic high school GPA): The sum of grade points a student has earned in secondary school divided by the number of courses taken. The most common system of assigning numbers to grades counts four points for an A, three points for a B, two points for a C, one point for a D, and no points for an E or F. Unweighted GPA's assign the same weight to each course. Weighting gives students additional points for their grades in advanced or honors courses.

Graduate student: A student who holds a bachelor's or equivalent, and is taking courses at the post-baccalaureate level.

*Health services: Free or low cost on-campus primary and preventive health care available to students.

High school diploma or recognized equivalent: A document certifying the successful completion of a prescribed secondary school program of studies, or the attainment of satisfactory scores on the Tests of General Educational Development (GED), or another state-specified examination.

Hispanic or Latino: A person of Mexican, Puerto Rican, Cuban, South or Central American, or other Spanish culture or origin, regardless of race.

Honors program: Any special program for very able students offering the opportunity for educational enrichment, independent study, acceleration, or some combination of these.

Independent study: Academic work chosen or designed by the student with the approval of the department concerned, under an instructor's supervision, and usually undertaken outside of the regular classroom structure.

In-state tuition: The tuition charged by institutions to those students who meet the state's or institution's residency requirements.

International student: See Nonresident.

International student group: Student groups that facilitate cultural dialogue, support a diverse campus, assist international students in acclimation and creating a social network.

Internship: Any short-term, supervised work experience usually related to a student's major field, for which the student earns academic credit. The work can be full- or part-time, on- or off-campus, paid or unpaid.

*Learning center: Center offering assistance through tutors, workshops, computer programs, or audiovisual equipment in reading, writing, math, and skills such as taking notes, managing time, taking tests.

*Legal services: Free or low cost legal advice for a range of issues (personal and other).

Liberal arts/career combination: Program in which a student earns undergraduate degrees in two separate fields, one in a liberal arts major and the other in a professional or specialized major, whether on campus or through cross registration.

Living learning community: Residential programs that allow students to interact with students who share common interests. In addition to living together, students may also participate in shared courses, special events, and group service projects.

Master's degree: An award that requires the successful completion of a program of study of generally one or two full-time equivalent academic years of work beyond the bachelor's degree. Some of these degrees, such as those in Theology (M.Div., M.H.L./Rav) that **Minority affiliation (as admission factor):** Special consideration in the admission process for members of designated racial/ethnic minority groups.

*Minority student center: Center with programs, activities, and/or services intended to enhance the college experience of students of color.

Model United Nations: A simulation activity focusing on conflict resolution, globalization, and diplomacy. Assuming roles as foreign ambassadors and "delegates," students conduct research, engage in debate, draft resolutions, and may participate in a national Model UN conference.

Native Hawaiian or Other Pacific Islander: A person having origins in any of the original peoples of Hawaii, Guam, Samoa, or other Pacific Islands.

Nonresident: A person who is not a citizen or national of the United States and who is in this country on a visa or temporary basis and does not have the right to remain indefinitely.

Common Data Set 2023-2024

*On-campus day care: Licensed day care for students' children (usually age 3 and up); usually for a fee.

Open admission: Admission policy under which virtually all secondary school graduates or students with GED equivalency diplomas are admitted without regard to academic record, test scores, or other qualifications.

Other expenses (costs): Include average costs for clothing, laundry, entertainment, medical (if not a required fee), and furnishings.

Out-of-state tuition: The tuition charged by institutions to those students who do not meet the institution's or state's residency requirements.

Part-time student (undergraduate): A student enrolled for fewer than 12 credits per semester or quarter, or fewer than 24 clock hours a week each term.

Permanent Resident or other eligible non-citizen: A person who is not a citizen or national of the United States and who has been admitted as a legal immigrant for the purpose of obtaining permanent resident status (and who holds either a registration card [Form I-551 or I-151], a

Temporary Resident Card [Form I-688], or an Arrival-Departure Record [Form I-94] with a notation that conveys legal immigrant status, such as Section 207 Refugee, Section 208 Asylee, Conditional Entrant Parolee or Cuban-Haitian).

*Personal counseling: One-on-one or group counseling with trained professionals for students who want to explore personal, educational, or vocational issues.

Post-baccalaureate certificate: An award that requires completion of an organized program of study requiring 18 credit hours beyond the bachelor's; designed for persons who have completed a baccalaureate degree but do not meet the requirements of academic degrees carrying the title of master.

Post-master's certificate: An award that requires completion of an organized program of study of 24 credit hours beyond the master's degree but does not meet the requirements of academic degrees at the doctoral level.

Postsecondary award, certificate, or diploma: Includes the following three IPEDS definitions for postsecondary awards, certificates, and diplomas of varying durations and credit/contact/clock hour requirements:

Less Than 1 Academic Year: Requires completion of an organized program of study at the postsecondary level (below the baccalaureate degree) in less than 1 academic year (2 semesters or 3 quarters) or in less than 900 clock hours by a student enrolled full-time.

At Least 1 But Less Than 2 Academic Years: Requires completion of an organized program of study at the postsecondary level (below the baccalaureate degree) in at least 1 but less than 2 full-time equivalent academic years, or designed for completion in at least 30 but less than 60 credit hours, or in at least 900 but less than 1,800 clock hours.

At Least 2 But Less Than 4 Academic Years: Requires completion of an organized program of study at the postsecondary level (below the baccalaureate degree) in at least 2 but less than 4 full-time equivalent academic years, or designed for completion in at least 60 but less than 120 credit hours, or in at least 1,800 but less than 3,600 clock hours.

Private institution: An educational institution controlled by a private individual(s) or by a nongovernmental agency, usually supported primarily by other than public funds, and operated by other than publicly elected or appointed officials.

Private for-profit institution: A private institution in which the individual(s) or agency in control receives compensation, other than wages, rent, or other expenses for the assumption of risk.

Private nonprofit institution: A private institution in which the individual(s) or agency in control receives no compensation, other than wages, rent, or other expenses for the assumption of risk. These include both independent nonprofit schools and those affiliated with a religious organization.

Proprietary institution: See Private for-profit institution.

Public institution: An educational institution whose programs and activities are operated by publicly elected or appointed school officials, and which is supported primarily by public funds.

Quarter calendar system: A calendar system in which the academic year consists of three sessions called quarters of about 12 weeks each. The range may be from 10 to 15 weeks. There may be an additional quarter in the summer.

Race/ethnicity: Category used to describe groups to which individuals belong, identify with, or belong in the eyes of the community. The categories do not denote scientific definitions of anthropological origins. A person may be counted in only one group.

Race/ethnicity unknown: Category used to classify students or employees whose race/ethnicity is not known and whom institutions are unable to place in one of the specified racial/ethnic categories.

Recognized Postsecondary Credential: Includes both Title IV eligible degrees, certificates, and other recognized postsecondary credentials. Any credential that is received after completion of a program that is eligible for Title IV federal student aid. Credentials that are awarded to recognize an individual's attainment of measurable technical or industry/occupational skills necessary to obtain employment or advance within an industry occupation. (Generally based on standards developed or endorsed by employers or industry associations).

Religious affiliation/commitment (as admission factor): Special consideration given in the admission process for affiliation with a certain church or faith/religion, commitment to a religious vocation, or observance of certain religious tenets/lifestyle.

*Religious counseling: One-on-one or group counseling with trained professionals for students who want to explore religious problems or issues.

*Developmental services: Instructional courses designed for students deficient in the general competencies necessary for a regular postsecondary curriculum and educational setting.

Required fees: Fixed sum charged to students for items not covered by tuition and required of such a large proportion of all students that the student who does NOT pay is the exception. Do not include application fees or optional fees such as lab fees or parking fees.

Food and housing (charges)—on campus: Assume double occupancy in institutional housing and 19 meals per week (or maximum meal plan).

Common Data Set 2023-2024

Secondary school record (as admission factor): Information maintained by the secondary school that may include such things as the student's high school transcript, class rank, GPA, and teacher and counselor recommendations.

Semester calendar system: A calendar system that consists of two semesters during the academic year with about 16 weeks for each semester of instruction. There may be an additional summer session.

Student-designed major: A program of study based on individual interests, designed with the assistance of an adviser.

Study abroad: Any arrangement by which a student completes part of the college program studying in another country. Can be at a campus abroad or through a cooperative agreement with some other U.S. college or an institution of another country.

*Summer session: A summer session is shorter than a regular semester and not considered part of the academic year. It is not the third term of an institution operating on a trimester system or the fourth term of an institution operating on a quarter calendar system. The institution may have 2 or more sessions occurring in the summer months. Some schools, such as vocational and beauty schools, have year-round classes with no separate summer session.

Talent/ability (as admission factor): Special consideration given to students with demonstrated talent/abilities in areas of interest to the institution (e.g., sports, the arts, languages, etc.).

Teacher certification program: Program designed to prepare students to meet the requirements for certification as teachers in elementary, middle/junior high, and secondary schools.

Transfer applicant: An individual who has fulfilled the institution's requirements to be considered for admission (including payment or waiving of the application fee, if any) and who has previously attended another college or university and earned college-level credit.

Transfer student: A student entering the institution for the first time but known to have previously attended a postsecondary institution at the same level (e.g., undergraduate). The student may transfer with or without credit.

Transportation (costs): Assume two round trips to student's hometown per year for students in institutional housing or daily travel to and from your institution for commuter students.

Trimester calendar system: An academic year consisting of 3 terms of about 15 weeks each.

Tuition: Amount of money charged to students for instructional services. Tuition may be charged per term, per course, or per credit. *Tutoring: May range from one-on-one tutoring in specific subjects to tutoring in an area such as math, reading, or writing. Most tutors are college students; at some colleges, they are specially trained and certified.

Unit: a standard of measurement representing hours of academic instruction (e.g., semester credit, quarter credit, clock hour). **Undergraduate:** A student enrolled in a four- or five-year bachelor's degree program, an associate degree program, or a vocational or technical

program below the baccalaureate.

Undergraduate Research: Opportunities offered to undergraduate students to make original contributions in an academic discipline via the exploration of a specific research topic. Research opportunities may or may not be associated with a specific course or earn credit.

*Veteran's counseling: Helps veterans and their dependents obtain benefits for their selected program and provides certifications to the Veteran's Administration. May also provide personal counseling on the transition from the military to a civilian life.

*Visually impaired: Any person whose sight loss is not correctable and is sufficiently severe as to adversely affect educational performance.

Volunteer work (as admission factor): Special consideration given to students for activity done on a volunteer basis (e.g., tutoring, hospital care, working with the elderly or disabled) as a service to the community or the public in general.

Wait list: List of students who meet the admission requirements but will only be offered a place in the class if space becomes available. **Weekend college:** A program that allows students to take a complete course of study and attend classes only on weekends.

White: A person having origins in any of the original peoples of Europe, the Middle East, or North Africa.

***Women's center:** Center with programs, academic activities, and/or services intended to promote an understanding of the evolving roles of **Work experience (as admission factor):** Special consideration given to students who have been employed prior to application, whether for relevance to major, demonstration of employment-related skills, or as explanation of student's academic and extracurricular record.

FINANCIAL AID DEFINITIONS

External scholarships and grants: Scholarships and grants received from outside (private) sources that students bring with them (e.g., Kiwanis, National Merit scholarships). The institution may process paperwork to receive the dollars, but it has no role in determining the recipient or the dollar amount awarded.

Financial aid applicant: Any applicant who submits any one of the institutionally required financial aid applications/forms, such as the FAFSA.

Indebtedness: Aggregate dollar amount borrowed through any loan program (federal, state, subsidized, unsubsidized, private, etc.; excluding parent loans) while the student was enrolled at an institution. Student loans co-signed by a parent are assumed to be the responsibility of the student and **should** be included.

Institutional scholarships and grants: Endowed scholarships, annual gifts and tuition funded grants for which the institution determines the recipient.

Financial need: As determined by your institution using the federal methodology and/or your institution's own standards.

Common Data Set 2023-2024

Need-based aid: College-funded or college-administered award from institutional, state, federal, or other sources for which a student must have financial need to qualify. This includes both institutional and non-institutional student aid (grants, jobs, and loans).

Need-based scholarship or grant aid: Scholarships and grants from institutional, state, federal, or other sources for which a student must have financial need to qualify.

Need-based self-help aid: Loans and jobs from institutional, state, federal, or other sources for which a student must demonstrate financial need to qualify.

Non-need-based scholarship or grant aid: Scholarships and grants, gifts, or merit-based aid from institutional, state, federal, or other sources (including unrestricted funds or gifts and endowment income) awarded solely on the basis of academic achievement, merit, or any other non-need-based reason. When reporting questions H1 and H2, non-need-based aid that is used to meet need should be counted as need-based aid.

Note: Suggested order of precedence for counting non-need money as need-based:

- 1. Non-need institutional grants
- 2. Non-need tuition waivers
- 3. Non-need athletic awards
- 4. Non-need federal grants
- 5. Non-need state grants
- 6. Non-need outside grants
- 7. Non-need student loans
- 8. Non-need parent loans
- 9. Non-need work

Non-need-based self-help aid: Loans and jobs from institutional, state, or other sources for which a student need not demonstrate financial need to qualify.

Work study and employment: Federal and state work study aid, and any employment packaged by your institution in financial aid awards.