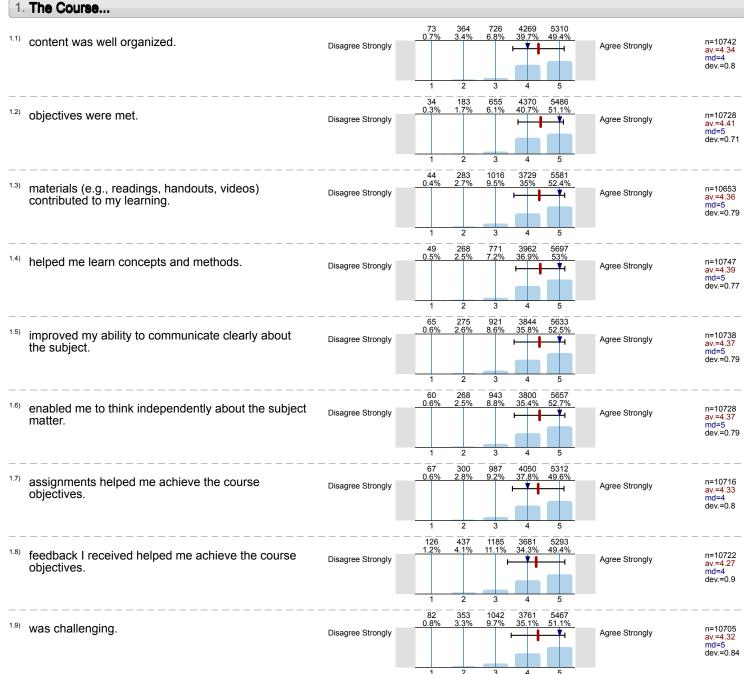
# AllCollege - Spring 2015 (90% Response Rate)

No. of responses = 10801

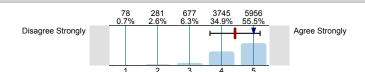


## Survey Results

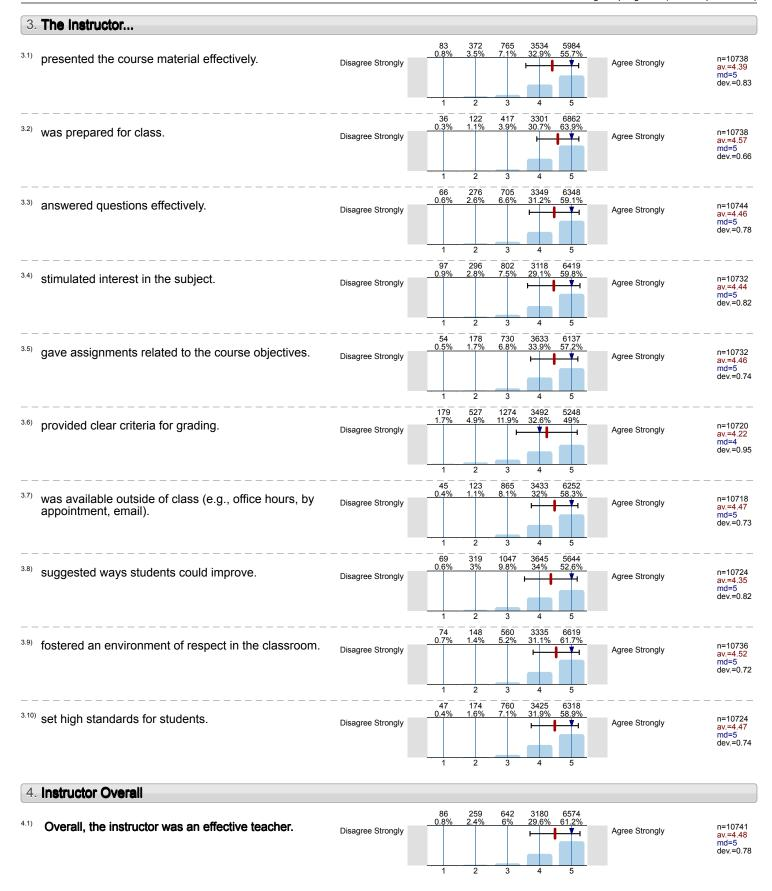


#### 2. Course Overall

Overall, this was an effective course.

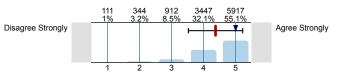


n=10737 av.=4.42 md=5 dev.=0.78



### 5. Learning Overall

Overall, I learned a great deal from this course.



n=10731 av.=4.37 md=5 dev.=0.85

	1 2 3 4 5	5	
6. Student Information			
6.1) Which best describes this course for you? (answer all that apply)			
Required for m		36.6%	n=10801
Elective for m		18.7%	
Non-major elec		25.8%	
All-College requirer		13.3%	
Other requirer		10.1%	
6.2) Your desire to enroll in this course was:			
Much less than most cou	rses	4.7%	n=10623
Less than most cou	rses	9.2%	
About the same as most cou	rses	30.2%	
More than most cou	rses	35.6%	
Much more than most cou	rses	20.3%	
6.3) How many hours per week did you devote to this course?	0.0	4.50/	n=10695
	0 ()	1.5%	
	1-3 (	30.9%	
	7-9	17.6%	
1	0-14	7.3%	
	15+ ()	2.8%	
	0	2.0,0	
6.4) What is your expected grade in the course?			
	A	55.8%	n=10542
	В	36.5%	
	c 🗍	4%	
	D	0.3%	
	FŢ	0.1%	
	s ()	2.4%	
	U	0%	
C	other 🛮	1%	


### Profile

Compilation:

AllCollege - Spring 2015 (90% Response Rate)

Values used in the profile line: Mean

#### 1. The Course...



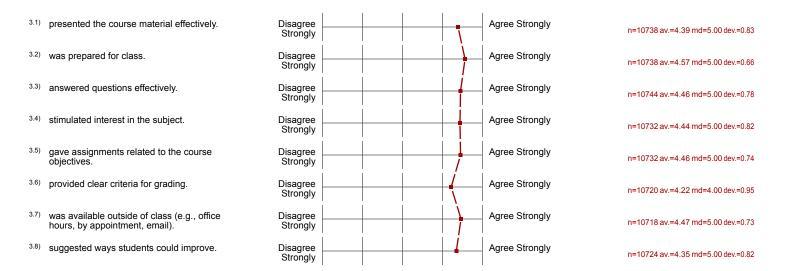
#### 2. Course Overall

2.1) Overall, this was an effective course.



n=10737 av.=4.42 md=5.00 dev.=0.78

#### 3. The Instructor...



fostered an environment of respect in the classroom.

Disagree Strongly

Disagree Strongly

Agree Strongly

n=10736 av.=4.52 md=5.00 dev.=0.72

n=10724 av.=4.47 md=5.00 dev.=0.74

#### 4. Instructor Overall

3.10) set high standards for students.

Overall, the instructor was an effective teacher.



n=10741 av.=4.48 md=5.00 dev.=0.78

#### 5. Learning Overall

Overall, I learned a great deal from this course.



n=10731 av.=4.37 md=5.00 dev.=0.85

## Profile

Compilation:

AllCollege - Spring 2015 (90% Response Rate)

