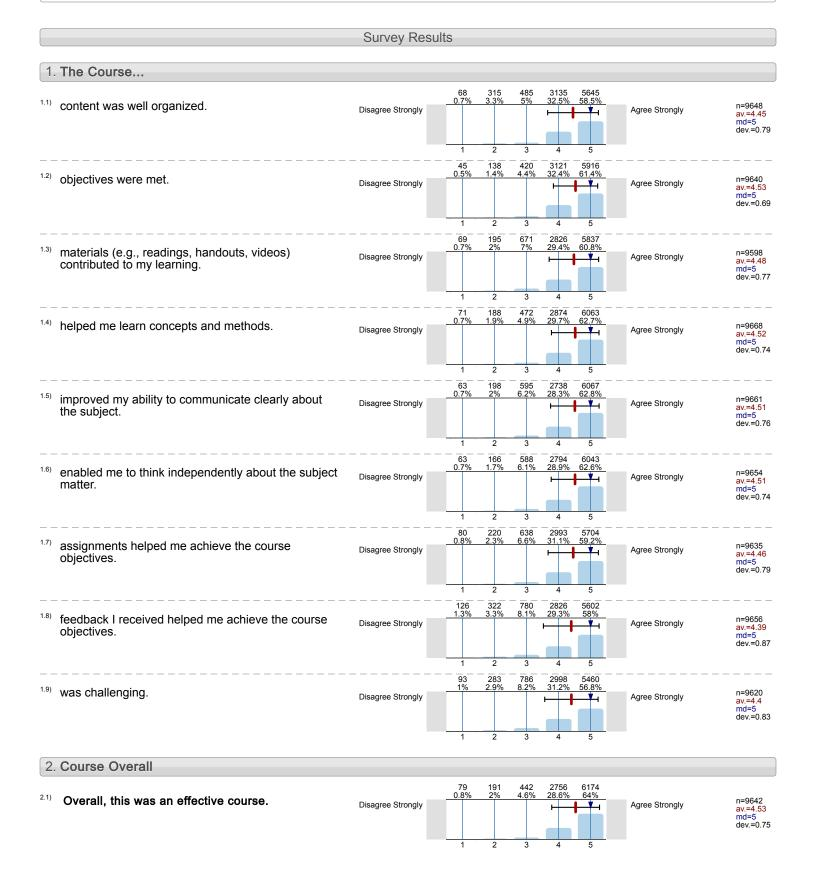
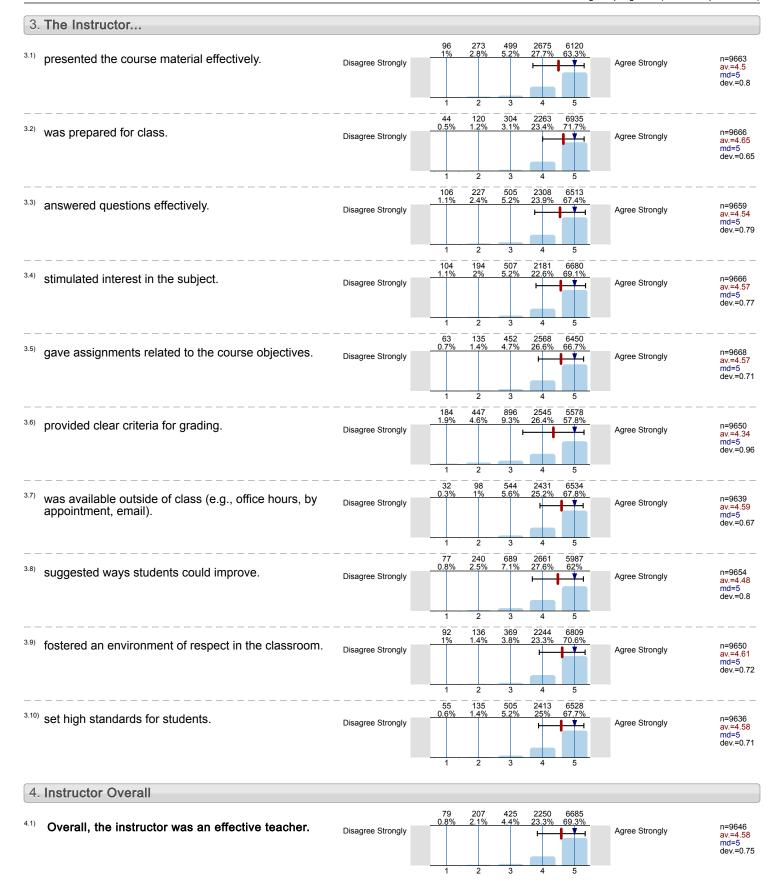
AllCollege - Spring 2019 (90.4% Response Rate)

No. of responses = 9836

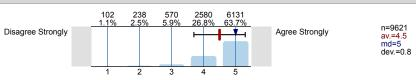






5. Learning Overall

Overall, I learned a great deal from this course.



S. Student Information			
Which best describes this course for you? (answer all that apply)			
Required for major	г	35.1%	n=983
Elective for majo	ır 💮	20.6%	
Non-major elective	e	22.7%	
All-College requiremen	ut	14%	
Other requiremen	at	11.4%	
Your desire to enroll in this course was:			
Much less than most course:	s	4.1%	n=953
Less than most course:	s	9%	
About the same as most course:	s	29.5%	
More than most course:	s	35.9%	
Much more than most course:	s	21.6%	
How many hours per week did you devote to this course?			
	o [0.9%	n=958
1-3	3	33.2%	
4-6	6	40.4%	
7-5	9	16.3%	
10-14	4	7.1%	
15·	+ 0	2%	
What is your expected grade in the course?			
	A (57.5%	n=951
		35.4%	
E	3		
		3.6%	
		3.6% 0.3%	
	o PI		
([o I F I	0.3%	
	o PI	0.3%	

Profile

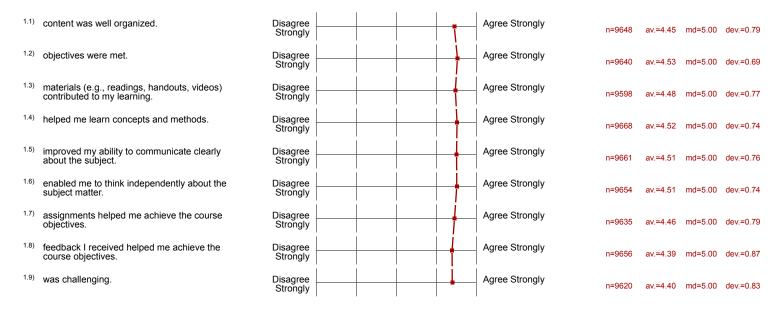
AllCollege - Spring 2019 (90.4% Response Rate)

Values used in the profile line: Mean

values used in the profile line, iviean

1. The Course...

Compilation:



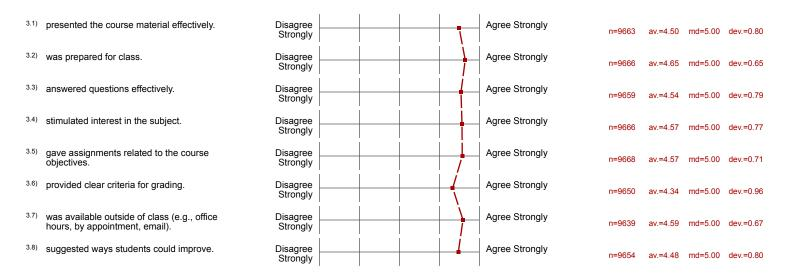
2. Course Overall

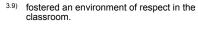
2.1) Overall, this was an effective course.



n=9642 av.=4.53 md=5.00 dev.=0.75

3. The Instructor...





Disagree Strongly

n=9650 av.=4.61 md=5.00 dev.=0.72

3.10) set high standards for students.

agree Agree Strongly

Agree Strongly

n=9636 av.=4.58 md=5.00 dev.=0.71

4. Instructor Overall

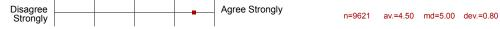
Overall, the instructor was an effective teacher.



n=9646 av.=4.58 md=5.00 dev.=0.75

5. Learning Overall

Overall, I learned a great deal from this course.



Profile Line for Indicators

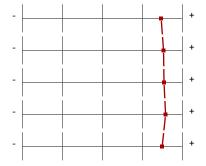
Compilation: AllCollege - Spring 2019 (90.4% Response Rate)

2. Course Overall

3. The Instructor...

4. Instructor Overall

5. Learning Overall



av.=4.47	dev.=0.78
av.=4.53	dev.=0.75
av.=4.54	dev.=0.76
av.=4.58	dev.=0.75

dev.=0.80

av.=4.50