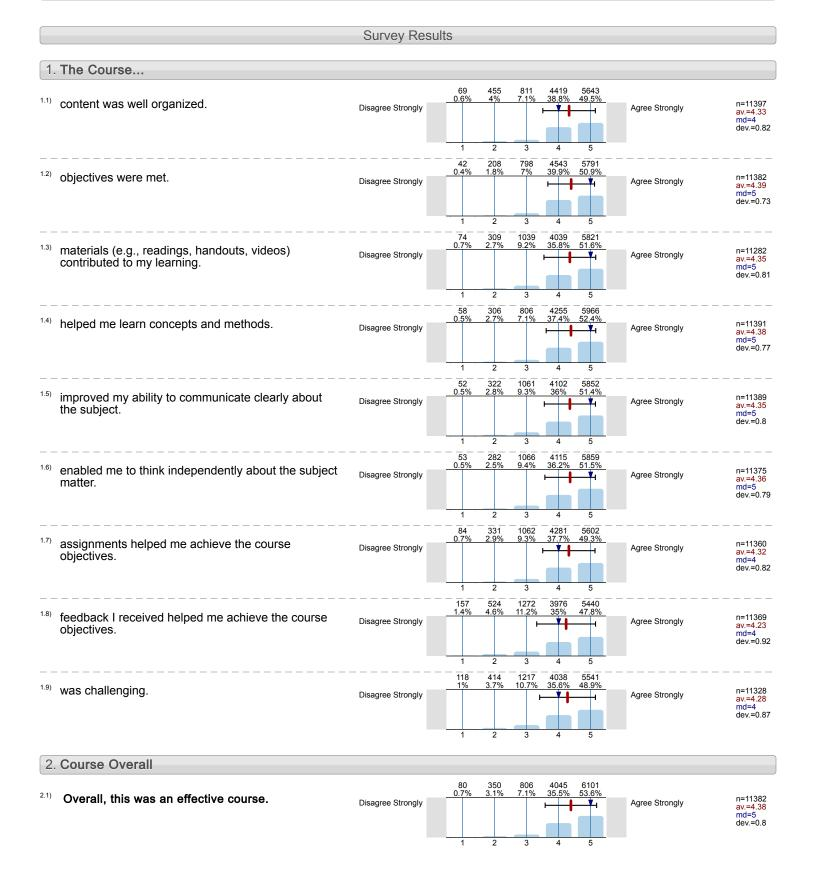
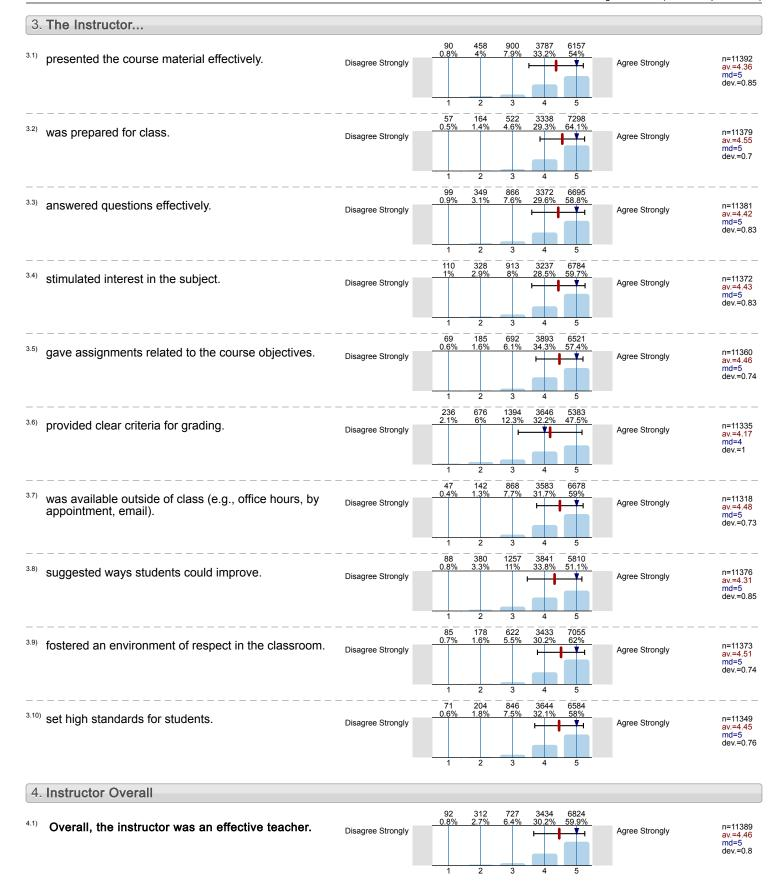
AllCollege- Fall 2015 (91.7% Response Rate)

SKIDMORE C C E E G E

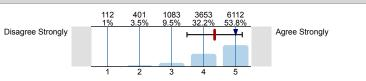
No. of responses = 11559





5. Learning Overall

Overall, I learned a great deal from this course.



n=11361 av.=4.34 md=5 dev.=0.86

6. Student Information			
Which best describes this course for you?	? (answer all that apply)		
	Required for major	36.1%	n=1155
	Elective for major	16.9%	
	Non-major elective	23%	
	All-College requirement	20.6%	
	Other requirement	10.3%	
Your desire to enroll in this course was:			
	Much less than most courses	3.9%	n=1126
	Less than most courses	9.8%	
	About the same as most courses	30.8%	
	More than most courses	37%	
	Much more than most courses	18.6%	
How many hours per week did you devote	e to this course?		
	o []	1.2%	n=1129
	1-3	29%	
	4-6	42%	
	7-9	18.2%	
	10-14	7.4%	
	15+ ()	2.1%	
What is your expected grade in the course	e?		
	A	55%	n=1120
	В	37.7%	
	c 🗍	4.3%	
	DΪ	0.3%	

s ()

υŢ

Other [

1.8%

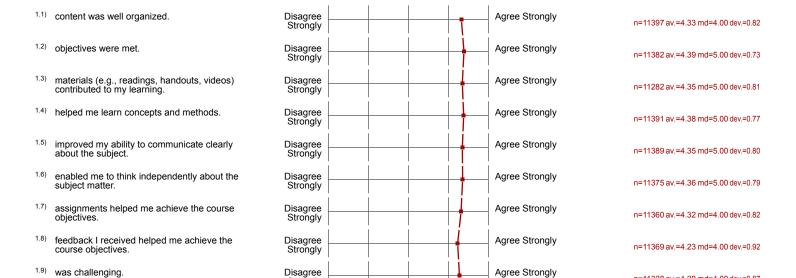
0%

Profile

Compilation: AllCollege- Fall 2015 (91.7% Response Rate)

Values used in the profile line: Mean

1. The Course...



Strongly

2. Course Overall

Overall, this was an effective course.



n=11382 av.=4.38 md=5.00 dev.=0.80

n=11328 av.=4.28 md=4.00 dev.=0.87

3. The Instructor...



3.9) fostered an environment of respect in the classroom. Disagree Strongly

Disagree Strongly

Agree Strongly

n=11373 av.=4.51 md=5.00 dev.=0.74

n=11349 av.=4.45 md=5.00 dev.=0.76

4. Instructor Overall

3.10) set high standards for students.

4.1) Overall, the instructor was an effective teacher.



n=11389 av.=4.46 md=5.00 dev.=0.80

5. Learning Overall

Overall, I learned a great deal from this course.



n=11361 av.=4.34 md=5.00 dev.=0.86

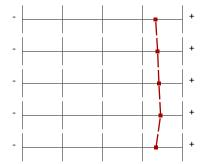
Profile

Compilation: AllCollege- Fall 2015 (91.7% Response Rate)



- 2. Course Overall
- 3. The Instructor...
- 4. Instructor Overall

5. Learning Overall



av.=4.33	dev.=0.81

av.=4.38 dev.=0.80

av.=4.41 dev.=0.80

av.=4.46 dev.=0.80

av.=4.34 dev.=0.86