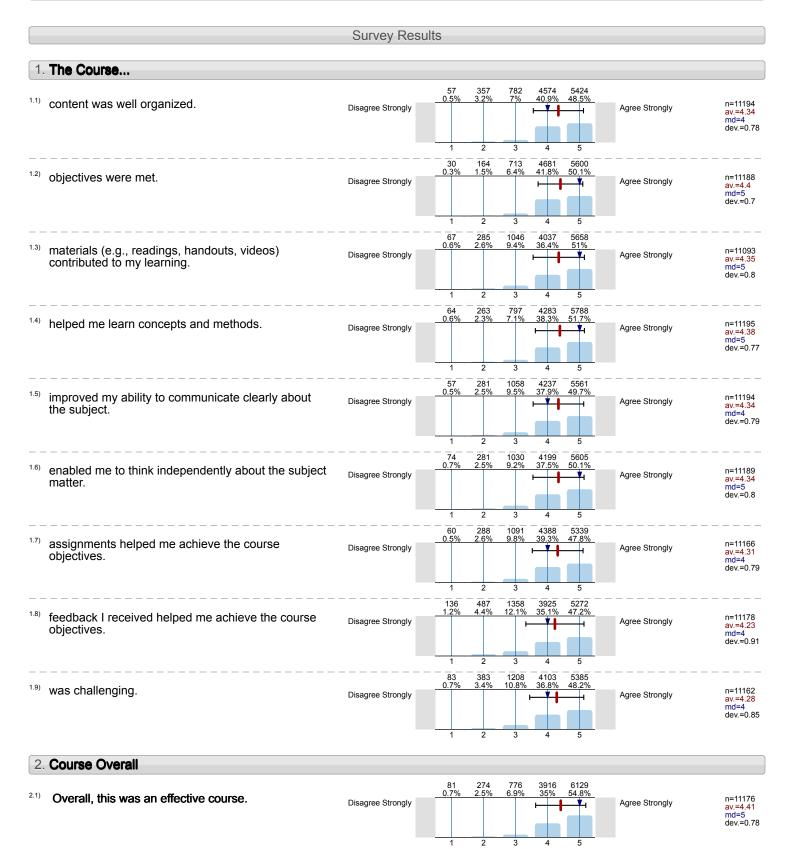
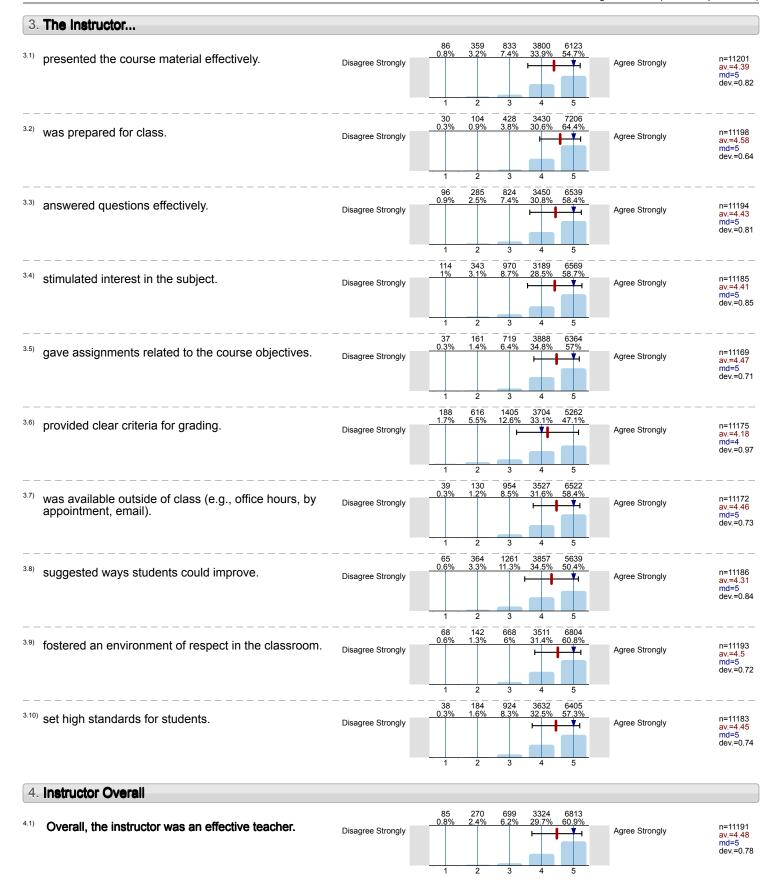
AllCollege - Fall 2014 (91.1% Response Rate)

SKIDMORE

No. of responses = 11239

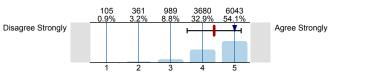




n=11178 av.=4.36 md=5 dev.=0.84

5. Learning Overall

Overall, I learned a great deal from this course.



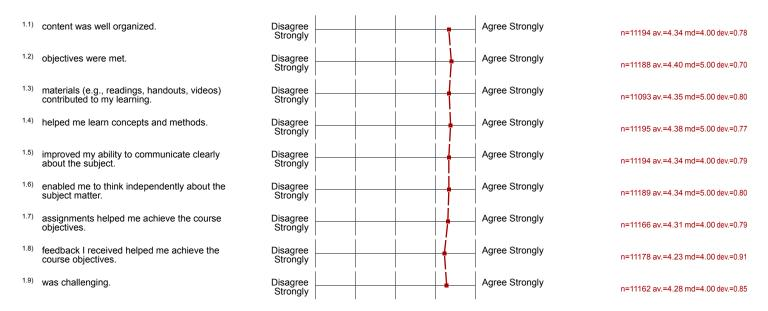
6. Student Information 6.1) Which best describes this course for you? (answer all that apply) n=11237 Required for major 36.5% Elective for major 16.7% Non-major elective 22.2% All-College requirement 20.6% Other requirement 11% ^{6.2)} Your desire to enroll in this course was: n=11091 4.5% Much less than most courses Less than most courses 10.4% About the same as most courses 30.2% More than most courses 36.4% Much more than most courses 18.5% 6.3) How many hours per week did you devote to this course? n=11145 0 1.1% 1-3 31.2% 4-6 41.8% 7-9 17.6% 10-14 6.6% 15+ () 1.7% What is your expected grade in the course? n=10963 52.5% 39.2% c \cap 4.7% DΪ 0.3% FΤ 0% s () 2.1% U 0% Other [

Profile

Compilation: AllCollege - Fall 2014 (91.1% Response Rate)

Values used in the profile line: Mean

1. The Course...



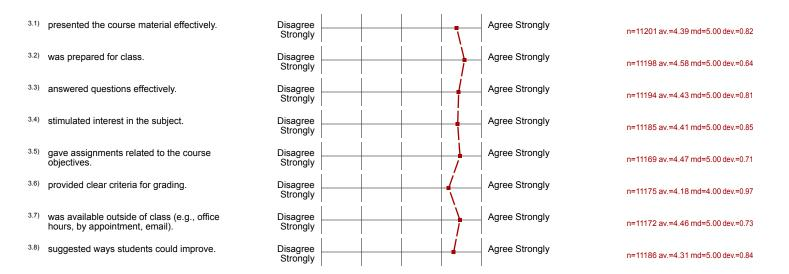
2. Course Overall

2.1) Overall, this was an effective course.



n=11176 av.=4.41 md=5.00 dev.=0.78

3. The Instructor...



3.9) fostered an environment of respect in the classroom. Disagree Strongly

Disagree Strongly

Agree Strongly

n=11193 av.=4.50 md=5.00 dev.=0.72

n=11183 av.=4.45 md=5.00 dev.=0.74

4. Instructor Overall

3.10) set high standards for students.

4.1) Overall, the instructor was an effective teacher.



n=11191 av.=4.48 md=5.00 dev.=0.78

5. Learning Overall

Overall, I learned a great deal from this course.



n=11178 av.=4.36 md=5.00 dev.=0.84

Profile

Compilation: AllCollege - Fall 2014 (91.1% Response Rate)

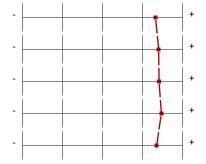
1. The Course...

2. Course Overall

3. The Instructor...

4. Instructor Overall

5. Learning Overall



av.=4.33 dev.=0.80

av.=4.41 dev.=0.78

av.=4.42 dev.=0.78

av.=4.48 dev.=0.78

av.=4.36 dev.=0.84